

SCORE BY QUARTERS

Team	1st	2nd	3rd	4th	Total
Texas A&M	0	17	7	6	30
LSU	7	7	7	21	42

SCORING SUMMARY

Qtr	Time	Scoring Play	V-H
1st	07:52	LSU - #3 L.Diggs 1 yd rush (#34 D.Ramos kick), 9-60, 04:04	0-7
2nd	13:43	TAM - #8 L.Moss 2 yd rush (#47 R.Bond kick), 17-67, 09:02	7-7
2nd	08:17	TAM - #47 R.Bond 48 yd FG, 9-35, 04:05	10-7
2nd	05:04	LSU - #8 M.Nabers 6 yd pass from #5 J.Daniels (#34 D.Ramos kick), 7-65, 03:13	10-14
2nd	00:14	TAM - #19 J.Johnson 14 yd pass from #16 J.Henderson (#47 R.Bond kick), 13-78, 04:45	17-14
3rd	11:04	TAM - #54 M.Nabou Jr. 1 yd rush (#47 R.Bond kick), 7-75, 03:56	24-14
3rd	07:51	LSU - #27 J.Williams 1 yd rush (#34 D.Ramos kick), 8-73, 03:09	24-21
4th	11:52	LSU - #11 B.Thomas Jr. 23 yd pass from #5 J.Daniels (#34 D.Ramos kick), 3-61, 00:59	24-28
4th	08:25	LSU - #8 M.Nabers 21 yd pass from #5 J.Daniels (#34 D.Ramos kick), 4-53, 01:19	24-35
4th	07:20	TAM - #42 M.Wright 51 yd pass from #16 J.Henderson (#9 J.Walker pass from #16 J.Henderson failed), 3-64, 01:01	30-35
4th	04:19	LSU - #2 K.Lacy 15 yd pass from #5 J.Daniels (#34 D.Ramos kick), 7-75, 03:01	30-42

TIME DETAILS

Kickoff time: 11:06 AM End of Game: 02:26 PM Total elapsed: 03:20

OFFICIALS

Referee: Matt Loeffler Umpire: Stan Weihe Linesman: Nicholas Theriot Line judge: Michael Shirey Back judge: Tom Fimmen Field judge: Antonio Smith Side judge: Glen Fucik Center judge: Jason McArthur Replay Official: Mitchell Wilkens

WEATHER

Weather: Cloudy 62 F Wind: East 6 mph





FULL GAME

TEXAS A&M

RUSHING			No.	G	ain	Loss	Net	TD	Lç	1	Avg
Le'Veon Moss			9	2	45	0	45	1	1.	I	5.0
Rueben Owens			6	2	24	3	21	0	12	2	3.5
Jaylen Henderson			16	3	37	27	10	0	7		0.6
Amari Daniels			5		9	0	9	0	3		1.8
Earnest Crownover			2		8	0	8	0	4		4.0
David Bailey			2		2	0	2	0	2		1.0
Mark Nabou Jr.			1		1	0	1	1	1		1.0
	Tota	ls:	41	1	26	30	96	2	12	2	2.3
PASSING			С	-A-	ł	Yds	TD	Lo	ng	S	ack
Jaylen Henderson			25	-35	-1	294	2	5	51		4
	Tot	als:	25	-35	-1	294	2	5	51		4
RECEIVING			TA	R	No.	Yard	s Y/	AC	TD	L	ong
Ainias Smith			12	2	8	59	3	6	0		14
Jahdae Walker			6		4	80	2	6	0		33
Noah Thomas			6		4	32	1	0	0		12
Max Wright			4		2	60	6	0	1		51
Jake Johnson			2		2	17	1	0	1		14
Le'Veon Moss			2		2	16	1	6	0		9
Moose Muhammad III			2		2	14		7	0		10
David Bailey			1		1	16	1	5	0		16
	Tot	als:	35	;	25	294	18	80	2		51
PUNTING			No	•	Yds	Avg	Lo	ng	In20)	ΤВ
Nik Constantinou			1		52	52.0	5	2	0		0
	Tot	als:	1		52	52.0	5	2	0		0
RETURNS		Pu	nt			Kickof	ff	I	nter	cej	pt
	No	Yd	s L	g	No	Yds	Lg	No	Yo	s	Lg
Ainias Smith	1	-4	- 0)	2	37	19	0	C	_	0
Rueben Owens	0	0	0)	3	78	35	0	C)	0
Micah Tease	0	0	C)	1	9	9	0	C)	0
Totals:	1	-4	l ()	6	124	35	0	0		0
		-	-	-		-	-	-			
FIELD GOALS			Q	tr	Ti	ime	Dist	t	Re	su	lt
Randy Bond			2n	d	08	3:17	48		GC	00	D
Randy Bond			Зr	d	0.	1:16	31		MIS	SE	ED
KICKOFFS			No).	Ya	ards	Avg		тв		ОВ
Blair Zepeda			6		3	54	59.0)	3	[1

ALL-PURPOSE	Rush	Rcv	KR	PR	IR	Total
Rueben Owens	21	0	78	0	0	99
Ainias Smith	0	59	37	-4	0	92
Jahdae Walker	0	80	0	0	0	80
Le'Veon Moss	45	16	0	0	0	61

FUMBLES Texas A&M - None

LSU - Da'Shawn Womack 1-0

LSU

RUSHING	No.	Gain	Loss	Net	TD	Lg	Avg
Jayden Daniels	11	128	8	120	0	49	10.9
Logan Diggs	5	17	0	17	1	6	3.4
Noah Cain	3	12	0	12	0	5	4.0
Josh Williams	6	6	0	6	1	3	1.0
Kaleb Jackson	1	1	0	1	0	1	1.0
TEAM	2	0	2	-2	0	0	-1.0
Totals	28	164	10	154	2	49	5.5

PASSING		C-A	-1	Yds	T	L	ong	Sack
Jayden Daniels		16-24	4-0	235	4		45	2
1	Fotals:	16-24	4-0	235	4		45	2
RECEIVING		TAR	No.	Yard	s	YAC	TD	Long
Malik Nabers		9	6	122	2	57	2	45
Brian Thomas Jr.		8	5	58		27	1	23
Mason Taylor		2	2	9		4	0	6
Chris Hilton Jr.		1	1	25		10	0	25
Kyren Lacy		2	1	15		0	1	15
Josh Williams		1	1	6		8	0	6
1	Fotals:	23	16	235	;	106	4	45

PUNTING			No.	Yds	Avg	Lo	ng	In20	тв
Jay Bramblett			3	130	43.3	4	6	0	0
	Tot	als:	3	130	43.3	4	6	0	0
RETURNS		Punt	t	I	Kickof	f	I	nterce	pt
	No	Yds	Lg	No	Yds	Lg	No	Yds	Lg
Gregory Clayton Jr.	1	10	10	0	0	0	0	0	0
Da'Shawn Womack	0	0	0	1	-1	0	0	0	0
Javen Nicholas	0	0	0	1	27	27	0	0	0
Greg Penn III	0	0	0	0	0	0	1	0	0
Totals:	1	10	10	2	26	27	1	0	0
FIELD GOALS			Qtr	T	ime	Di	st	Res	ult

KICKOFFS	No.	Yard	S	Avg	ΤВ	OB
Nathan Dibert	4	246		61.5	1	0
Damian Ramos	3	182		60.7	0	0
ALL-PURPOSE	Rush	Rcv	KR	PR	IR	Total
Malik Nabers	0	122	0	0	0	122
Jayden Daniels	120	0	0	0	0	120
Brian Thomas Jr.	0	58	0	0	0	58
Javen Nicholas	0	0	27	0	0	27





FIRST DOWNS2221Plasting97Pasing1312Pearly02NET VARDS RUSHING96154Ibaihing Attempts4128Average Per Rush2.35.5Ibaihing Touchooms22Yands Galend Ruchling156164Vards Lost Baching3010NET VARDS PASSING244255Compositions Attempts8.48.6Average Per Rush8.48.6Average Per Rush8.48.6Average Per Rush5.11624.0Nett ANDS PASSING2.44Average Per Rush8.03.9Dial offertor pays7632Average Per Rush5.17.5Pasing Touchours30.010Paralitics: Number Vards44.08.70Puritis: Number Vards4.408.70Puritis: Number Vards4.408.70Puritis: Number Vards00Average Vards Per Purit5.24.33Average Vards Per Purit5.06.11Nards Per Puritis4.409.0Average Vards Per Kufolf506.11Net Vards Per Puritis6.547.428Average Vards Per Kufolf506.11Net Vards	FULL GAME	ТАМ	LSU
Passing1312Passing02NET YARDS NUSHING96154Bushing Attempts4128Average Per Nush22Yards Cained Rushing3010Yards Cained Rushing3010Vards Cained Rushing3010Vards Cained Rushing3010Competitions-Attempts-Init25-35-115-24-0Average Per Completion11.814.7Passing Touchdowns24Ortal OFFENSE YARDS390389Total Offense pays7652Average Per Completion11.814.7Passing Touchdowns15.17.5Puntise: Number Leal0010Puntise: Number Varis44.067.0Puntise: Number Varis52.043.3Naverage Varis52.043.3Naverage Varis52.043.3Naverage Varis50.061.1Puntise: Number Varis64547.428Average Varis00Furdise: Number Varis00Furdise: Number Varis00Puntise: Number Varis00Punt reums: Number Varis00Punt reums:	FIRST DOWNS	22	21
Penalty02Pert YAGP SNHNG96154Flushing Attempts4128Average Per Ruah2.35.5Ruahing Touchdowns22Yards Gathen Rushing128164Yards Gathen Rushing3.010NET YARDS PASSING284235Completions Attempts Int25551116.24.0Average Per Attempt8.49.8Average Per Completion11.814.7Passing Touchdowns24Completions Attempts Int25.517.5Funderse plays7652Average Per Completion1.814.7Passing Touchdowns24Ortal Offerse plays7652Average Vartis Per Punt5.17.5Funderse Inhome Yards4.406.70PURTS-YARDS1.523.130Average Vartis Per Punt52.04.33Average Vartis Per Punt52.04.33Net Yards Per Klocht00Touchbacks00Son Yards1.401.00Touchbacks3.713.0Pair earch00Net wards Per Klocht3.713.0Net wards Per Klocht3.713.0Touchbacks00Average Vartis Per Klocht3.03.0Net wards Per Klocht3.11.0Net wards Per Klocht3.11.0Net wards Per Klocht0.00Net wards Per	Rushing	9	7
NET YARDS FUSHING96154Pushing Attempts41235.5Rushing Touchtowns2.35.5Rushing Touchtowns2.32Yards Gared Fushing128164Yards Gared Fushing3000Yards Gared Fushing294255Completions Attempts Int253511624-00Averago Per Completion11.814.7Passing Touchtowns24Total offense plays7652Averago Per Completion1.814.7Passing Touchtowns24Total offense plays7652Averago Ber Per Nath2.04.0Ponthets: Number-Lost0.01.0Ponthets: Number-Lost0.00Ponthets: Number-Yast3.01Ponthets: Number-Yast0.00Ponthets: Number-Yast0.00Ponthets: Number-Yast0.00Pont netur	Passing	13	12
fushing touchooms4128Average Per Rush2.35.5Rushing touchooms22Yards Galme Rushing3010NET VARDS PASSING294235Completions Attempts Im258.55.116.42-0Average Per Completion8.48.8Average Per Completion14.814.7Passing Touchooms24TOTAL OFFENSE VARDS39.0389.9Total offerse plays7652Average Per Completion1.01.0Ponalitics: Number Vards44.06.70PUNTS VARDS1.523.130Average Per Completion1.623.100Ponalitics: Number Vards4.406.70PUNTS VARDS1.523.130Average Per Completion1.623.100Average Per Completion1.623.100Average Yards Per Punt5.04.47Inside 2000Sh Yards Der Punt4.204.17Inside 2300Sh Yards Der Punt6.3547.428Average Per Rotoff5.3061.1Purt Yards Per Kickoff3.31Touchbacks31Touchbacks00Purt returns: Number Yards-TD6.124.02.620Average Per Rotom0.400.0Port returns: Number Yards-TD0.40.00.0Port returns: Number Yards-TD0.40.00.0Port returns: Number Yards-TD0.40.00.0 <td>Penalty</td> <td>0</td> <td>2</td>	Penalty	0	2
Average Par Planh2.35.5Yards Gained Planhing2.82.8Yards Gained Planhing3.010Yards Gained Planhing3.02.94Completions-Attempts-Int2.855.116.84.0Average Par Attempt8.49.8.0Average Par Attempt1.8.814.7Passing Toculority2.84TOTAL OFFENSE YARDS3.803.89Total Offense plays7.65.2Average Gain Per Play5.17.5Fundies: Number Lost0.010Panelise: Number Lost0.010Panelise: Number Lost0.010Purter YARDS5.23.130Average Gain Per Play5.23.130Average Mark Per Play5.23.130Net Yards Per Punt4.204.47Inside Z000So Yards10So Yards5.347.428Net Yards Per Punt4.24.17Inside Z000So Yards6.3547.428Net Yards Per Kickoff3.741.3Nat Yards Per Kickoff3.11Nat Yards Per Kickoff3.61.1Nat Yards Per Ruh4.000.0Nat Yards Per Ruh0.00Nat Yards Per Ruh0.00.0Nat Yards Per Ruh0.00.0Nat Yards Per Ruh0.00.0Nat Yards Per Ruh0.00.0Nat Yards Per Ruh0.00.0 <tr< td=""><td>NET YARDS RUSHING</td><td>96</td><td>154</td></tr<>	NET YARDS RUSHING	96	154
Fusiting Trachchows 2 2 Yards Cast Rushing 30 164 Yards Lost Rushing 30 10 NET YARDS PASING 244 233 Completions Attack PASING 244 236 Completions Attack Pasing 84 88 Average PE Completion 11.8 14.7 Passing Trackchows 2 4 Ordal Offense plays 76 52 Average PE Completion 1.8 980 Total OFFENSE VARDS 380 380 Total Offense plays 76 52 Average Vards Per Play 5.1 7.5 Pumbles NumberYards 440 6-70 PUNTS-VARDS 1.42 3130 Average Vards Per Play 5.0 43.3 Inside 20 0 0 Solv Yards 1 0 Touchbacks 3.0 1 Record Yards Per Play 6.554 7.428 Average Yards Per Klotoff 37 41.3	Rushing Attempts	41	28
Yards Lost Rushing128164Yards Lost Rushing3010Rt YARD PASING294235Completions-Attempts-Intl25.35-116.24-0Avorago Par Attempt8.49.8Avorago Par Attempt11.814.7Passing Touchdowns24TOTAL OFFENSE YARDS300369Total OffEnse Jays7652Avorago Par Attempt0.01.0Pentiles: Number-Lost0-01.0Pentiles: Number-Lost0-043.3Navago Karl Part5.23.130Avorago Vards Par Punt5.23.130Avorago Vards Par Punt4244.7Inside 200030-Yards0030-Yards6.5547.426Avarago Vards Par Kickoff3741.3Touchbacks31Fair catch00Punt Yards Par Kickoff3741.3Touchbacks31Seria Catch00Punt Hums: Number Yads-TD0-4-010-0Vards Par Kickoff3713.0Navarago Yards Par Burn4.010.0Navarago Yards Par Burn4.010.0Navarago Yards Par Burn00Punt Hums: Number Yards-TD0-4-010-0Vards Par Burn1.4-011-0-0Vards Par Burn4.185.9Sell Cauraer0.00Postession Time36.392221Stal Caura	Average Per Rush	2.3	5.5
Yards Lost Rushing 30 10 NET YARDS PASSING 2934 235 Completions-Attempts-Int 28-36-1 16-24-0 Average Par Completion 11.8 14.7 Passing Touchdwors 2 4 TOTAL OFFENE YARDS 390 389 Total offense plays 76 62 Average Par Completion 5.1 7.5 Fumbles: Number-Yards 4.40 6.70 PUNTS-YARDS 15.2 3.130 Average Yards Per Punt 52.0 43.3 Average Yards Per Punt 52.0 43.3 Nat Yards Per Punt 52.0 43.3 Nat Yards Per Punt 59.0 0 Stards Per Punt 59.0 0 KICKOFF-YARDS 6354 7-428 Average Yards Per Kickoff 59.0 61.1 Nat Yards Per Kickoff	Rushing Touchdowns	2	2
NET VARDS PASSING29.429.5Completions Attempts Int6.4.49.8Average Par Attempt6.4.49.8Average Par Attempt11.814.7Passing Touchdows24TOTAL OFFENSE VARDS39.039.9Total offense plays7652Average Gain Per Play5.17.5Funbles: Number-Lost0-010Pontatis: Number/Vasts0-043.3Pontatis: Number/Vasts Per Punt5.23-130Average Vasts Per Punt62.043.3Inside 20000Solver Sage Sage Sage Sage Sage Sage Sage Sage	Yards Gained Rushing	126	164
Completions-Attempts-Int 25 35 1 16 24 0 Average Per Completion 11.8 14.7 Passing Touchdowns 2 4 TOTAL OFFERSE YARDS 300 389 Total offense plays 76 52 Average Completion Per Play 5.1 7.5 Fumbles: Number-Yards 4.40 6.70 PUNTS-YARDS 4.52 3.130 Average Yards Per Punt 52.0 4.3.3 Net Yards Per Punt 52.0 4.3.3 Net Yards Per Punt 52.0 4.3.3 Inide 20 0 0 Sout Yards Per Funt 52.0 4.3.3 Net Yards Per Punt 52.0 4.3.3 Inide 20 0 0 0 Fair catch 0 0 0 KickOFF-XABS 6.554 7-428 Average Yards Per Kickoff 59.0 61.1 Net Yards Per Kickoff 59.0 61.1 Net Yards Per Kickoff 59.0 0 Average Per Retum	Yards Lost Rushing	30	10
Average Per Completion8.49.8Average Per Completion11.814.7Passing Touchdowns24TOTAl Offens PARDS390389Total offens plays5.17.5Fundies: Number-Lost0.01.0Penatties: Number-Yards4.406.70Punts: Yards Per Punt4.2244.7Inside 200050+ Yards0070- Vardsy Per Punt4.244.7Inside 200050+ Yards00Touchbacks00Fair catch00Fair catch59.061.1KCKOFF-YARDS63547.428Average Yards Per Kickoff59.061.1Vards Per Kickoff3.11Touchbacks31Fair catch Yards00Punt returns: Number-Yards-TD1-4-401.16-0Average Per Return20.713.0Fair Catch Yards00Punt returns: Number-Yards-TD0-40-00-0Punt returns: Number-Yards-TD0-40-00-0Punt returns: Number-Yards-TD0-40-00-0Average Per Return63.323.21Inteceptions: Number Yards00Punt returns: Number Yards-TD0-40-00-0Punt returns: Number Yards-TD0-40-00-0Punt returns: Number Yards-TD0-40-00-0Punt returns: Number Yards-TD0-40-00-0Average	NET YARDS PASSING	294	235
Average Per Completion 11.8 14.7 Passing Touchdowns 2 4 Total of FRES VARDS 390 389 Total of FRE Parks 76 52 Average Gain Per Pay 5.1 7.5 Fumbles: Number-Yards 0.0 1.0 Penaties: Number-Yards 44.0 6-70 PUNTS VARDS 45.2 3.130 Average Vards Per Punt 52.0 43.3 Net Yards Per Punt 52.0 43.3 Net Yards Per Punt 0 0 Touchbacks 1 0 Touchbacks 0 0 Average Vards Per Kickoff 50.0 61.1 Net Yards Per Kickoff 50.0 61.1 Vards Per Kickoff 50.0 61.1 Vards Per Kickoff 50.0 61.1 Net Yards Per Kickoff 50.0 61.1 Vards Per Kickoff 50.0 61.1 Net Yards Per Kickoff 50.0 61.1 Vards Per Kickoff 50.0 61.1	Completions-Attempts-Int	25-35-1	16-24-0
Passing Touchdowns24TOTAL OFFENSE YARDS390389Total offense plays7652Average Gain Par Play5.17.5Fumbles: Number-Lost0.01.0Ponalties: Number-Yards4406-70PUNTS YARDS1.523.130Average Yards Par Punt52.043.3Net Yards Par Punt4244.7Sole Yards Par Punt00Sole Yards Par Dut00Fair catch00Fair catch01Net Yards Per Kickoff58.061.1Net Yards Per Kickoff3.01Touchbacks31Fair Catch00Net Yards Per Kickoff3.01Average Yards Per Kickoff3.00Average Par Kickoff0.00Average Par Kickoff0.00Average Par Kickoff0.00Average Par Return4.01.00Kickoff returns: Number-Yards-TD0.00Average Par Return0.00Interceptors: Number Yards-TD0.000Fundie Gatums: Number Yards-TD0.030 </td <td>Average Per Attempt</td> <td>8.4</td> <td>9.8</td>	Average Per Attempt	8.4	9.8
TOTAL OFFENSE YARDS 390 389 Total offense plays 76 52 Average Gain Per Play 5.1 7.5 Fumbles: Number-Lost 0.0 1.0 Penalties: Number-Yards 4.40 6.70 PUNTS-YARDS 1.52 3.130 Average Gain Ser Punt 52.0 43.3 Net Yards Per Punt 52.0 43.3 Inside 20 0 0 0 50+ Yards 1 0 0 Fair catch 0 1 0 KICKOFF-YARDS 6.354 7.428 0 Average Yards Per Kickoff 50.0 61.1 0 Net Yards Per Kickoff 37 41.3 0 Yards Per Kickoff 36 1 0 Net Yards Per Kickoff 37 1.0 0 Yards Per Kickoff 36 1 0 Naverage Par Retum 6.124.0 0.0 0 Vaerage Par Retum 0.0 0 0	Average Per Completion	11.8	14.7
Total offense plays7652Average Gain Per Play5.17.5Pumbles: Number-Vards4.006.70PuNTS-YARDS1.523.130Average Yards Per Punt52.03.3Net Yards Per Punt4.244.7Inside 200050- Yards10Touchbacks00Fair catch01KICKOFF-YARDS6.3547.428Average Yards Per Kickoff57.041.3Touchbacks31Fair catch00Het Yards Per Kickoff57.041.3Touchbacks31Fair catch00Average Yards Per Kickoff57.041.3Touchbacks31Fair Catch Yards00Punt returns: Number Yards-TD4.010.0Average Per Return4.010.0Average Per Return6.124-02.260Average Per Return0.00Average Per Return0.00Inter ceptions: Number Yds-TD0-0.00Insteelaneous Yards00Posession Time36.3923.21Ist Quarter00.310.429And Quarter10.120.448And Quarter3.44.5Fourbown Conversions3.44.5Field goals3.44.5Field goals3.44.5Field goals0.40.5Field goals0.4<	Passing Touchdowns	2	4
Average Gain Per Play 5.1 7.5 Fumbles: Number-Lots 0-0 1-0 Penatlies: Number-Yards 440 6-70 PURTS-YARDS 1-52 3-130 Average Yards Per Punt 52.0 43.3 Net Yards Per Punt 42 44.7 Inside 20 0 0 50- Yards 1 0 Touchbacks 0 0 RICKOFF-YARDS 6-354 7-428 Average Yards Per Kickoff 59.0 61.1 Net Yards Per Kickoff 59.0 0 Punt returns: Number-Yards-TD 1-4-0 1-0:0 Average Per Return 2.0 13.0 Kickoff returns: Number-Yards-TD 0-0 0 Miscelanoous Yards 0 0 0 Nearcage Per Return <t< td=""><td>TOTAL OFFENSE YARDS</td><td>390</td><td>389</td></t<>	TOTAL OFFENSE YARDS	390	389
Funbles: Number-Vards 0.0 1.0 Penatise: Number-Yards 440 6.70 PURTS-YARds 1.52 3.130 Average Yards Per Punt 52.0 43.3 Net Yards Per Punt 42 44.7 Inside 20 0 0 50- Yards 1 0. Touchbacks 0 1 Fair catch 0 1 Average Yards Per Kickoff 59.0 61.1 Net Yards Per Kickoff 59.0 61.1 Net Yards Per Kickoff 3 1 Fair Catch Yards 0 0 Net Yards Per Kickoff 3.1 1 Average Per Return 4.40 1.0.0 Average Per Return 4.0 1.0.0 Average Per Return 6.124.0 2.26.0 Average Per Return 6.0 0 Interceptions: Number-Yds-TD 0-0.0 0 Possesion Time 36.39 2.22.1 Ist Quarter 00.0 0 0 <t< td=""><td>Total offense plays</td><td>76</td><td>52</td></t<>	Total offense plays	76	52
Penalties: Number-Yards 440 6-70 PUNTS-YARDS 1-52 3-130 Average Yards Per Punt 52.0 43.3 Net Yards Per Punt 42 44.7 Inside 20 0 0 50- Yards 1 0 Touchbacks 0 0 Fair catch 0 1 KCKOFF-YARDS 6534 7-428 Average Yards Per Kickoff 58.0 61.1 Net Yards Per Kickoff 37 41.3 Touchbacks 3 1 1 Average Yards Per Kickoff 37 41.3 Touchbacks 3 1 1 Average Per RetKickoff 37 41.3 Fair Catch Yards 0 0 0 Punt returms: Number Yards-TD 6-124-0 226:0 246:0 Average Per Returm 60 0 0 0 Purble Returns: Number-Yds-TD 0-0-0 0 0 Posseseion Time 36.39 29.21	Average Gain Per Play	5.1	7.5
PURTS-YARDS1.523.130Average Yards Per Punt52.043.3Net Yards Per Punt4244.7Inside 200050- Yards10Touchbacks00Fair catch01KICKOFF-YARDS6.3547-428Average Yards Per Kickoff3741.3Net Yards Per Kickoff3741.3Touchbacks00Put returns: Number-Yards-TD1-4-01-10.0Average Yards Per Kickoff300Put returns: Number-Yards-TD4-611.00Average Per Return20.713.0Interceptions: Number-Yds-TD0-000-0Possession Time0.92056.401st Quarter0.92056.402nd Quarter0.3104.292nd Quarter0.3632.211st Quarter0.3636.42nd Quarter0.3602nd Quarter0.3602nd Quarter0.344.5Fourth-Down Conversions9.485.9Fourth-Down Conversions3.44.5Field Qualts3.44.5Field Qualts3.44.5Field Qualts3.44.5Field Qualts3.44.5Field Qualts3.44.5Field Qualts3.44.5Field Qualts3.44.5Field Qualts3.44.5Field Qualts3.44.5Field Qualts	Fumbles: Number-Lost	0-0	1-0
Average Yards Per Punt 52.0 43.3 Net Yards Per Punt 42 44.7 Inside 20 0 0 50- Yards 1 0 Touchbacks 0 0 Fair catch 0 1 KCKOFF-YARDS 6-354 7-428 Average Yards Per Kickoff 59.0 61.1 Net Yards Per Kickoff 3.0 1 Touchbacks 0 0 0 Fair catch 3 1 1 Net Yards Per Kickoff 59.0 0 0 Punt returns: Number-Yards-TD 1-4-0 1-10-0 Vaerage Per Return 4.0 10.0 1 Kickoff returns: Number-Yds-TD 6-124-0 2-26-0 Average Per Return 0.0 0 0 Interceptions: Number-Yds-TD 0-0-0 0 0 Furble Returns: Number-Yds-TD 0-0-0 0 0 Sold Quarter 10:31 04-29 0 Sold Quarter 10:	Penalties: Number-Yards	4-40	6-70
Net Yards Per Punt4244.7Inside 200050- Yards1050- Yards00Fair catch01KCKOFF-YARDS63547.428Average Yards Per Kickoff3741.3Touchbacks3741.3Touchbacks00Pair catch Yards00Punt returms: Number-Yards-TD1-4-0110.0Average Per Return4.00.0Average Per Return20.713.0Average Per Return0.00Kickoff Futures: Number-Yds-TD0-0-00Interceptions: Number-Yds-TD0-0-00Miscellaneous Yards00Possession Time36:3923:211st Quarter0304:294th Quarter06:3608:24Third-Down Conversions3-51.1Red Zone Scores-Chances3.44.5Touchdowns344.5Touchdowns344.5Touchdowns3.44.5Touchdowns Yards2.84.20Phifckos3.36.62Pit Sconversions2.84.20Piel Goals0.40.5Field Goals1.20.0	PUNTS-YARDS	1-52	3-130
Inside 200050- Yards10Touchbacks00Fair catch01KICKOFF-YARDS63547.428Average Yards Per Kickoff3741.3Touchbacks31Fair Catch Yards00Punt returns: Number-Yards-TD1-4-01.10-0Average Per Return4.010.0Kickoff returns: Number-Yds-TD6124-02.26-0Average Per Return6.00Average Per Return0.00Kickoff returns: Number-Yds-TD0.0-00Average Per Return6.13.01.00Kickoff returns: Number-Yds-TD0.0-00Purt returns: Number-Yds-TD0.0-00Pursteins: Number-Yds-TD0.0-00Interceptions: Number-Yds-TD0.0-00Pursteins: Number-Yds-TD0.0-00Pursteins: Number-Yds-TD0.0-00Pursteins: Number-Yds-TD0.0-00Pursteins: Number-Yds-TD0.0-00Scaluater0.310.4291st Quarter06:3606:242nd Quarter06:3606:24Third-Down Conversions3-511Red-Zone Scores-Chances344-5Touchdowns344-5Field goals0-405Sacks By: Number-Yards2-84-20PAT Kicks336-6ZPIS Conversions0-10-0Field Goals1-20-	Average Yards Per Punt	52.0	43.3
50+ Yards 1 0 Toucbbacks 0 0 Fair catch 0 1 KCKOFF-YARDS 6-354 7-428 Average Yards Per Kickoff 59.0 61.1 Net Yards Per Kickoff 59.0 61.1 Net Yards Per Kickoff 37 41.3 Touchbacks 3 1 Fair Catch Yards 0 0 Purt returms: Number-Yds-TD 1-4-0 1.10-0 Average Per Returm 4.0 10.0 Kickoff returms: Number-Yds-TD 6-124-0 2-26-0 Average Per Returm 20.7 13.0 Interceptions: Number-Yds-TD 0-0-0 0 Fundle Returm: Number-Yds-TD 0-0-0 0 Possession Time 36.39 23:21 1st Quarter 10:31 04:29 4dh Quarter 10:31 04:29 4th Quarter 10:31 04:29 Fuit-Down Conversions 3-5 1-1 Red Zone Scores-Chances 3-4 4-5	Net Yards Per Punt	42	44.7
Touchbacks 0 1 Fair catch 0 1 KCKOFF-YARDS 6-354 7.428 Average Yards Per Kickoff 50.0 61.1 Net Yards Per Kickoff 37 41.3 Touchbacks 3 1 Fair Catch Yards 0 0 Punt returns: Number-Yards-TD 1-4-0 1-10-0 Average Per Return 4.0 10.0 Kickoff returns: Number-Yds-TD 6-124-0 2-28-0 Average Per Return 20.7 13.0 Interceptions: Number-Yds-TD 0-0-0 0 Funble Returns: Number-Yds-TD 0-0-0 0 Funble Returns: Number-Yds-TD 0-0-0 0 Fuschared 0 0 0 Fuschared 08:30 23:21 1 Stolater 08:39 23:21 1 Stolater 09:20 05:40 2 2nd Quarter 10:12 04:48 3 3rd Quarter 06:36 08:24 1 <td>Inside 20</td> <td>0</td> <td>0</td>	Inside 20	0	0
Fair catch 0 1 KICKOFF-YARDS 6-354 7-428 Average Yards Per Kickoff 59.0 61.1 Net Yards Per Kickoff 37 41.3 Touchbacks 3 1 Fair Catch Yards 0 0 Punt returns: Number-Yards-TD 1-4-0 1-10-0 Average Per Return -4.0 10.0 Kickoff returns: Number-Yds-TD 6-124-0 2-26-0 Average Per Return -0.0 1-0-0 Interceptions: Number-Yds-TD 0-0-0 1-0-0 Interceptions: Number-Yds-TD 0-0-0 0-0-0 Interceptions: Number-Yds-TD 0-0-0 0 Interceptions: Number-Yds-TD 0-0 0 Interceptions: Number-Yds-TD 0-0 0 Interceptions: Number-Yards 9-8 <td< td=""><td>50+ Yards</td><td>1</td><td>0</td></td<>	50+ Yards	1	0
KICKOFF-YARDS 6-354 7-428 Average Yards Per Kickoff 59.0 61.1 Net Yards Per Kickoff 37 41.3 Touchbacks 37 0 Fair Catch Yards 0 0 Punt returms: Number-Yards-TD 1-4-0 1-10.0 Average Per Return 4.0 2.26-0 Average Per Return 20.7 13.0 Interceptions: Number-Yds-TD 0-0-0 1-0-0 Fumble Returns: Number-Yds-TD 0-0-0 0 Fundle Returns: Number-Yds-TD 0-0-0 0 Fuscianeous Yards 0 0 0 Possession Time 36:39 23:21 151 Sti Quarter 09:20 05:40 24 2nd Quarter 10:31 04:29 44 3rd Quarter 08:36 08:24 11 Field Sould Socies-Chances 34 45 11 Red-Zone Scores-Chances 34 45 12 Touchdowns 34 45 12 12	Touchbacks	0	0
Average Yards Per Kickoff 59.0 61.1 Net Yards Per Kickoff 37 41.3 Touchbacks 3 1 Fair Catch Yards 0 0 Putn returns: Number-Yards-TD 1-4-0 1.10.0 Average Per Return 4.0 10.0 Kickoff returns: Number-Yds-TD 6-124-0 2-26-0 Average Per Return 0.0 0 Interceptions: Number-Yds-TD 0-00 0 Fumble Returns: Number-Yds-TD 0-00 0.0 Fumble Returns: Number-Yds-TD 0.0 0 Stocuarter 0 0 0 Miscellaneous Yards 0 0 0 Possession Time 36:39 23:21 1 1st Quarter 06:36 08:24 1 2nd Quarter 10:12 44:48 3 3rd Quarter 06:36 08:24 1 Third-Down Conversions 3-5 1-1 1 Red-Zone Scores-Chances 3-4 4-5 1 <	Fair catch	0	1
Net Yards Per Kickoff 37 41.3 Touchbacks 3 1 Fair Catch Yards 0 0 Punt returms: Number-Yards-TD 1-4-0 1-10-0 Average Per Returm 4.0 10.0 Kickoff returns: Number-Yds-TD 6-124-0 2-26-0 Average Per Return 20.7 13.0 Interceptions: Number-Yds-TD 0-0-0 0 Fumble Returns: Number-Yds-TD 0-0-0 0 Miscellaneous Yards 0 0 0 Possession Time 36:39 23:21 1 St Quarter 0'31 04:29 0 Autor On Conversions 9-18 5-9 1 Fourth-Down Conversions 3-5 1-1 1 Red-Zone Scores-Chances 3-4 4-5 1 Field goals 0-4 0-5 5 Sacks By: Number-Yards 2-8 4-20 PAT Kicks 3-3 6-6 PAT Kicks 3-3 6-6	KICKOFF-YARDS	6-354	7-428
Touchbacks 3 1 Fair Catch Yards 0 0 Purt returns: Number-Yards-TD 1-4-0 1-10-0 Average Per Return 4.0 10.0 Kickoff returns: Number-Yds-TD 6-124-0 226-0 Average Per Return 20.7 13.0 Interceptions: Number-Yds-TD 0-0-0 0 Fuscilaneous Yards 0 0 Possession Time 36:39 23:21 1st Quarter 00:31 04:29 2nd Quarter 00:31 04:29 4th Quarter 06:36 08:24 Third-Down Conversions 3-5 1-1 Red-Zone Scores-Chances 3-4 4-5 Touchdowns 3-4 4-5 Field goals 0-4 0-5 Sacks By: Number-Yards 2-8 420 PAT Kicks 3-3 6-6 2Pts Conversions 1-12 0-0	Average Yards Per Kickoff	59.0	61.1
Fair Catch Yards00Punt returns: Number-Yards-TD1-4-01-10-0Average Per Retum4.010.0Kickoff returns: Number-Yds-TD6-124-02-26-0Average Per Retum20.713.0Interceptions: Number-Yds-TD0-0.01-0.0Fumble Returns: Number-Yds-TD0-0.00.0Miscellaneous Yards00Possession Time36:3923:211st Quarter09:2005:402nd Quarter10:1204:483rd Quarter10:3104:294th Quarter66:3688:24Third-Down Conversions3-51-1Red-Zone Scores-Chances3-44-5Touchdowns3-44-5Field goals0-40.5Sacks By: Number-Yards2-84-20PAT Kicks3-36-62Pts Conversions1-120-0	Net Yards Per Kickoff	37	41.3
Punt returns: Number-Yards-TD 1-4-0 1-10-0 Average Per Return -4.0 10.0 Kickoff returns: Number-Yds-TD 6-124-0 2-26-0 Average Per Return 20.7 13.0 Interceptions: Number-Yds-TD 0-0-0 1-0-0 Emble Returns: Number-Yds-TD 0-0-0 0 Miscellaneous Yards 0 0 Possession Time 36:39 23:21 1st Quarter 09:20 05:40 2nd Quarter 10:12 04:48 3rd Quarter 06:36 08:24 Third-Down Conversions 9-18 5-9 Fourth-Down Conversions 3-5 1-1 Red-Zone Scores-Chances 3-4 4-5 Field goals 0-4 0-5 Sacks By: Number-Yards 2-8 4-20 PAT Kicks 3-3 6-6 2Pts Conversions 0-1 0-0	Touchbacks	3	1
Average Per Return -4.0 10.0 Kickoff returns: Number-Yds-TD 6-124-0 2-26-0 Average Per Return 20.7 13.0 Interceptions: Number-Yds-TD 0-0-0 1-0-0 Fumble Returns: Number-Yds-TD 0-0-0 0 Fumble Returns: Number-Yds-TD 0-0-0 0 Miscellaneous Yards 0 0 Possession Time 36:39 23:21 1st Quarter 09:20 05:40 2nd Quarter 10:31 04:29 4th Quarter 06:36 08:24 Third-Down Conversions 9-18 5-9 Fourth-Down Conversions 3-5 1-1 Red-Zone Scores-Chances 3-4 4-5 Touchdowns 3-4 4-5 Field goals 0-4 0-5 Sacks By: Number-Yards 2-8 4-20 PAT Kicks 3-3 6-6 2Pts Conversions 0-1 0-0	Fair Catch Yards	0	0
Kickoff returns: Number-Yds-TD 6-124-0 2-26-0 Average Per Return 20.7 13.0 Interceptions: Number-Yds-TD 0-0-0 1-0-0 Fumble Returns: Number-Yds-TD 0-0-0 0 Fumble Returns: Number-Yds-TD 0-0-0 0 Fumble Returns: Number-Yds-TD 0-0-0 0 Miscellaneous Yards 0 0 Possession Time 36:39 23:21 1st Quarter 09:20 04:48 3rd Quarter 10:12 04:48 3rd Quarter 10:31 04:29 4th Quarter 06:36 08:24 Third-Down Conversions 9-18 5-9 Fourth-Down Conversions 3-5 1-1 Red-Zone Scores-Chances 3-4 4-5 Touchdowns 3-4 4-5 Field goals 0-4 0-5 Sacks By: Number-Yards 2-8 4-20 PAT Kicks 3-3 6-6 2Pts Conversions 0-1 0-0 Field Goals 0-1 <td>Punt returns: Number-Yards-TD</td> <td>14-0</td> <td>1-10-0</td>	Punt returns: Number-Yards-TD	14-0	1-10-0
Average Per Return 20.7 13.0 Interceptions: Number-Yds-TD 0-0-0 1-0-0 Fumble Returns: Number-Yds-TD 0-0-0 0 Miscellaneous Yards 0 0 Possession Time 36:39 23:21 1st Quarter 09:20 05:40 2nd Quarter 10:12 04:48 3rd Quarter 10:31 04:29 4th Quarter 06:36 08:24 Third-Down Conversions 9-18 5-9 Fourth-Down Conversions 3-5 1-1 Red-Zone Scores-Chances 3-4 4-5 Touchdowns 3-4 4-5 Field goals 0-4 0-5 Sacks By: Number-Yards 2-8 4-20 PAT Kicks 3-3 6-6 2Pts Conversions 0-1 0-0 Field Goals 0-1 0-0	Average Per Return		10.0
Interceptions: Number-Yds-TD 0-00 1-0-0 Fumble Returns: Number-Yds-TD 0-00 0 Miscellaneous Yards 0 0 0 Possession Time 36:39 23:21 1 1 st Quarter 09:20 05:40 0 2nd Quarter 10:12 04:48 0 3rd Quarter 10:31 04:29 0 4th Quarter 06:36 08:24 0 Third-Down Conversions 3-5 1-1 0 Fourth-Down Conversions 3-5 1-1 0 0 Red-Zone Scores-Chances 3-4 4-5 0 0 0 Field goals 0-4 0-5 0	Kickoff returns: Number-Yds-TD	6-124-0	2-26-0
Fumble Returns: Number-Yds-TD 0-0-0 0-0-0 Miscellaneous Yards 0 0 Possession Time 36:39 23:21 1st Quarter 09:20 05:40 2nd Quarter 10:12 04:48 3rd Quarter 10:31 04:29 4th Quarter 06:36 08:24 Third-Down Conversions 9-18 5-9 Fourth-Down Conversions 3-5 1-1 Red-Zone Scores-Chances 3-4 4-5 Touchdowns 3-4 4-5 Field goals 0-4 0-5 Sacks By: Number-Yards 2-8 4-20 PAT Kicks 3-3 6-6 2Pts Conversions 0-1 0-0 Field Goals 1-2 0-0	-	20.7	13.0
Miscellaneous Yards 0 0 Possession Time 36:39 23:21 1st Quarter 09:20 05:40 2nd Quarter 10:12 04:48 3rd Quarter 06:36 08:24 4th Quarter 06:36 08:24 Third-Down Conversions 9-18 5-9 Fourth-Down Conversions 3-5 1-1 Red-Zone Scores-Chances 3-4 4-5 Touchdowns 3-4 4-5 Field goals 0-4 0-5 Sacks By: Number-Yards 2-8 4-20 PAT Kicks 3-3 6-6 2Pts Conversions 0-1 0-0 Field Goals 1-2 0-0	Interceptions: Number-Yds-TD		1-0-0
Possession Time 36:39 23:21 1st Quarter 09:20 05:40 2nd Quarter 10:12 04:48 3rd Quarter 10:31 04:29 4th Quarter 06:36 08:24 Third-Down Conversions 9-18 5-9 Fourth-Down Conversions 3-5 1-1 Red-Zone Scores-Chances 3-4 4-5 Touchdowns 3-4 4-5 Field goals 0-4 0-5 Sacks By: Number-Yards 2-8 4-20 PAT Kicks 3-3 6-6 2Pts Conversions 0-1 0-0 Field Goals 1-2 0-0	Fumble Returns: Number-Yds-TD	0-0-0	0-0-0
1st Quarter 09:20 05:40 2nd Quarter 10:12 04:48 3rd Quarter 10:31 04:29 4th Quarter 06:36 08:24 Third-Down Conversions 9-18 5-9 Fourth-Down Conversions 3-5 1-1 Red-Zone Scores-Chances 3-4 4-5 Touchdowns 3-4 4-5 Field goals 0-4 0-5 Sacks By: Number-Yards 2-8 4-20 PAT Kicks 3-3 6-6 2Pts Conversions 0-1 0-0 Field Goals 1-2 0-0	Miscellaneous Yards		
2nd Quarter 10:12 04:48 3rd Quarter 10:31 04:29 4th Quarter 06:36 08:24 Third-Down Conversions 9-18 5-9 Fourth-Down Conversions 3-5 1-1 Red-Zone Scores-Chances 3-4 4-5 Touchdowns 3-4 4-5 Field goals 0-4 0-5 Sacks By: Number-Yards 2-8 4-20 PAT Kicks 3-3 6-6 2Pts Conversions 0-1 0-0 Field Goals 1-2 0-0	Possession Time		
3rd Quarter 10:31 04:29 4th Quarter 06:36 08:24 Third-Down Conversions 9-18 5-9 Fourth-Down Conversions 3-5 1-1 Red-Zone Scores-Chances 3-4 4-5 Touchdowns 3-4 4-5 Field goals 0-4 0-5 Sacks By: Number-Yards 2-8 4-20 PAT Kicks 3-3 6-6 2Pts Conversions 0-1 0-0 Field Goals 1-2 0-0			
4th Quarter06:3608:24Third-Down Conversions9-185-9Fourth-Down Conversions3-51-1Red-Zone Scores-Chances3-44-5Touchdowns3-44-5Field goals0-40-5Sacks By: Number-Yards2-84-20PAT Kicks3-36-62Pts Conversions0-10-0Field Goals1-20-0			
Third-Down Conversions9-185-9Fourth-Down Conversions3-51-1Red-Zone Scores-Chances3-44-5Touchdowns3-44-5Field goals0-40-5Sacks By: Number-Yards2-84-20PAT Kicks3-36-62Pts Conversions0-10-0Field Goals1-20-0			
Fourth-Down Conversions3-51-1Red-Zone Scores-Chances3-44-5Touchdowns3-44-5Field goals0-40-5Sacks By: Number-Yards2-84-20PAT Kicks3-36-62Pts Conversions0-10-0Field Goals1-20-0			
Red-Zone Scores-Chances3-44-5Touchdowns3-44-5Field goals0-40-5Sacks By: Number-Yards2-84-20PAT Kicks3-36-62Pts Conversions0-10-0Field Goals1-20-0	Third-Down Conversions		
Touchdowns3-44-5Field goals0-40-5Sacks By: Number-Yards2-84-20PAT Kicks3-36-62Pts Conversions0-10-0Field Goals1-20-0			
Field goals0-40-5Sacks By: Number-Yards2-84-20PAT Kicks3-36-62Pts Conversions0-10-0Field Goals1-20-0			
Sacks By: Number-Yards 2-8 4-20 PAT Kicks 3-3 6-6 2Pts Conversions 0-1 0-0 Field Goals 1-2 0-0			
PAT Kicks 3-3 6-6 2Pts Conversions 0-1 0-0 Field Goals 1-2 0-0	-		
2Pts Conversions 0-1 0-0 Field Goals 1-2 0-0			
Field Goals 1-2 0-0			
Points off Turnover 0 7			
	Points off Turnover	0	7





FULL GAME TEXAS A&M

#	Name		Solo	Ast	Total	Sacks-Yds	TFL-Yds	FF	FR-Yds	Int-Yds	BrUp	Blks	QBH
2	Jacoby Mathews		6	2	8	0.5-4	0.5-4	0	0-0	0-0	1	0	0
45	Edgerrin Cooper		3	5	8	1.0-4	1.0-4	0	0-0	0-0	0	0	2
1	Bryce Anderson		3	4	7	0.5-0	0.5-0	0	0-0	0-0	0	0	0
26	Demani Richardson		4	2	6	0.0-0	0.0-0	0	0-0	0-0	0	0	0
21	Taurean York		1	5	6	0.0-0	0.0-0	0	0-0	0-0	0	0	0
11	Deuce Harmon		2	1	3	0.0-0	0.0-0	0	0-0	0-0	1	0	0
24	Chris Russell Jr.		2	1	3	0.0-0	0.0-0	0	0-0	0-0	0	0	0
3	McKinnley Jackson		1	2	3	0.0-0	0.0-0	0	0-0	0-0	0	0	0
92	Malick Sylla		1	0	1	0.0-0	0.0-0	0	0-0	0-0	0	0	0
17	Albert Regis		1	0	1	0.0-0	0.0-0	0	0-0	0-0	0	0	0
4	Shemar Stewart		1	0	1	0.0-0	0.0-0	0	0-0	0-0	0	0	0
5	Shemar Turner		1	0	1	0.0-0	0.0-0	0	0-0	0-0	0	0	0
0	Walter Nolen		0	1	1	0.0-0	0.0-0	0	0-0	0-0	0	0	0
10	Fadil Diggs		0	1	1	0.0-0	0.0-0	0	0-0	0-0	0	0	0
	Тс	otals	26	24	50	2.0-8	2.0-8	0	0-0	0-0	2	0	2

LSU

#	Name		Solo	Ast	Total	Sacks-Yds	TFL-Yds	FF	FR-Yds	Int-Yds	BrUp	Blks	QBH
4	Harold Perkins Jr.		6	3	9	0.5-4	1.5-6	0	0-0	0-0	0	0	1
14	Andre Sam		4	5	9	0.0-0	0.0-0	0	0-0	0-0	0	0	0
30	Greg Penn III		4	4	8	1.0-2	1.0-2	0	0-0	1-0	0	0	0
1	Omar Speights		3	5	8	0.0-0	0.0-0	0	0-0	0-0	0	0	0
8	Major Burns		3	3	6	0.0-0	0.0-0	0	0-0	0-0	0	0	0
35	Sai'vion Jones		1	5	6	0.0-0	0.0-0	0	0-0	0-0	0	0	1
25	Javien Toviano		4	1	5	0.0-0	0.0-0	0	0-0	0-0	0	0	0
15	Sage Ryan		3	1	4	0.0-0	1.0-5	0	0-0	0-0	0	0	0
0	Maason Smith		1	3	4	0.0-0	0.0-0	0	0-0	0-0	0	0	1
26	Ashton Stamps		1	3	4	0.0-0	0.0-0	0	0-0	0-0	0	0	0
90	Jacobian Guillory		2	1	3	0.0-0	0.0-0	0	0-0	0-0	0	0	0
40	Whit Weeks		2	1	3	0.0-0	0.0-0	0	0-0	0-0	0	0	0
13	Bradyn Swinson		2	0	2	0.0-0	1.0-3	0	0-0	0-0	0	0	0
2	Ovie Oghoufo		2	0	2	2.0-11	2.0-11	0	0-0	0-0	0	0	0
94	Paris Shand		2	0	2	0.0-0	0.0-0	0	0-0	0-0	0	0	0
21	Ryan Yaites		1	1	2	0.0-0	0.0-0	0	0-0	0-0	0	0	0
99	Jordan Jefferson		0	2	2	0.0-0	0.0-0	0	0-0	0-0	0	0	0
33	West Weeks		1	0	1	0.0-0	0.0-0	0	0-0	0-0	0	0	0
6	Jordan Allen		1	0	1	0.0-0	0.0-0	0	0-0	0-0	0	0	0
44	Slade Roy		1	0	1	0.0-0	0.0-0	0	0-0	0-0	0	0	0
28	Matthew Langlois		1	0	1	0.0-0	0.0-0	0	0-0	0-0	0	0	0
5	Laterrance Welch		1	0	1	0.0-0	0.0-0	0	0-0	0-0	0	0	0
83	Jackson McGohan		0	1	1	0.0-0	0.0-0	0	0-0	0-0	0	0	0
16	Da'Shawn Womack		0	1	1	0.5-3	0.5-3	0	0-0	0-0	0	0	0
		Totals	46	40	86	4.0-20	7.0-30	0	0-0	1-0	0	0	3





TEVAC ASM

TEXAS	A&M		LSU		
Pos	##	OFFENSE	Pos	##	OFFENSE
WR	0	Smith, Ainias	WR	11	Thomas Jr., Brian
QB	16	Henderson, Jaylen	WR	2	Lacy, Kyren
TE	19	Johnson, Jake	RB	27	Williams, Josh
RB	4	Daniels, Amari	QB	5	Daniels, Jayden
TE	42	Wright, Max	OL	50	Jones Jr., Emery
OL	54	Nabou Jr., Mark	OL	66	Campbell, Will
OL	60	Zuhn III, Trey	OC	69	Turner III, Charles
OL	61	Foster, Bryce	OL	70	Frazier, Miles
OL	71	Bisontis, Chase	OL	72	Dellinger, Garrett
OL	75	Dewberry, Kam	WR	8	Nabers, Malik
WR	9	Walker, Jahdae	TE	86	Taylor, Mason
Pos	##	DEFENSE	Pos	##	DEFENSE
DL	0	Nolen, Walter	DE	0	Smith, Maason
DB	1	Anderson, Bryce	LB	1	Speights, Omar
DL	10	Diggs, Fadil	S	14	Sam, Andre
DB	11	Harmon, Deuce	DB	15	Ryan, Sage
DB	2	Mathews, Jacoby	LB	2	Oghoufo, Ovie
LB	21	York, Taurean	DB	26	Stamps, Ashton
DB	26	Richardson, Demani	LB	30	Penn III, Greg
DL	3	Jackson, McKinnley	DE	35	Jones, Sai'vion
LB	45	Cooper, Edgerrin	LB	4	Perkins Jr., Harold
DL	5	Turner, Shemar	DB	8	Burns, Major
DB	7	Chappell, Tyreek	DT	99	Jefferson, Jordan

Texas A&M

12-Mathews, Sam, 13-Tease, Micah, 15-Kennedy, Rylan, 16-McCall, Sam, 17-Regis, Albert, 18-Overton, LT, 19-Rogers, Bravion, 2-Owens, Rueben, 23-Johnson, Chantz, 24-Russell Jr., Chris, 24-Crownover, Earnest, 25-Brooks, Dalton, 27-Sanford, Daymion, 28-DeBerry, Josh, 3-Thomas, Noah, 33-Kerr, Jarred, 34-Raikes, Isaiah, 35-Bailey, David, 39-Zepeda, Blair, 4-Stewart, Shemar, 40-Harris Jr., Martrell, 43-Zettler, Alex, 47-Bond, Randy, 48-Graham, Jacob, 68-Strickland, Remington, 7-Muhammad III, Moose, 76-Fatheree II, Reuben, 78-Crownover, Dametrius, 8-Moss, Le'Veon, 92-Sylla, Malick, 95-Constantinou, Nik

LSU

1-Anderson, Aaron, 11-Howard, Jaxon, 13-Swinson, Bradyn, 16-Womack, Da'Shawn, 17-Hilton Jr., Chris, 19-Nicholas, Javen, 19-Bramblett, Jay, 21-Yaites, Ryan, 21-Cain, Noah, 25-Toviano, Javien, 28-Langlois, Matthew, 28-Jackson, Kaleb, 29-Hughes, Jeremiah, 3-Diggs, Logan, 30-Lane, Malachi, 31-Dibert, Nathan, 33-Weeks, West, 34-Ramos, Damian, 40-Weeks, Whit, 44-Roy, Slade, 5-Welch, Laterrance, 52-Malbrue, Princeton, 53-Heard, Lance, 6-Allen, Jordan, 67-Bordelon, Bo, 77-Martinez, Marlon, 80-Clayton Jr., Gregory, 83-McGohan, Jackson, 84-Markway, Mac, 89-Gilbreath, Connor, 90-Guillory, Jacobian, 94-Shand, Paris, 95-Hill, Tygee





TEXAS A&M

			Drive Start	ed			Driv	/e Ended	l	Consu	med
Team	Qtr	Spot	Time	Obtained	-	Spot	Time		How lost	PI - Yds	TOP
TAM	1st	LSU48	13:24	Punt		LSU40	11:56		Downs	4 - 8	01:28
TAM		TAM33	07:45	Kickoff		LSU00	13:43		*TOUCHDOWN	17 - 67	09:02
TAM	2nd	TAM35	12:22	Punt		LSU30	08:17		*FIELD GOAL	9 - 35	04:05
ТАМ		TAM22	04:59	Kickoff		LSU00	00:14		*TOUCHDOWN	13 - 78	04:45
ТАМ	3rd	TAM25	15:00	Kickoff		LSU00	11:04		*TOUCHDOWN	7 - 75	03:56
ТАМ		TAM37	07:43	Kickoff		LSU14	01:16		Missed FG	13 - 49	06:27
ТАМ	4th	TAM31	14:43	Punt		TAM50	12:51		Interception	5 - 19	01:52
TAM		TAM18	11:49	Kickoff		TAM11	09:44		Punt	37	02:05
ТАМ		TAM36	08:21	Kickoff		LSU00	07:20		*TOUCHDOWN	3 - 64	01:01
ТАМ		TAM10	04:13	Kickoff		TAM17	02:48		Downs	4 - 7	01:25
Texas A&	M		(21	Q2	Q3		Q4	H1	H2	Total
Time of po	ssession		09):20	10:12	10:31		06:36	19:32	17:07	36:39
3rd down o	conversions		3	8-5	4-6	2-4		0-3	7-11	2-7	9-18

TAM31

1-1

TAM24

0-1

TAM36

2-3

TAM26

1-2

TAM30

3-5

TAM43

1-2

TAM29

1-1

LSU

Average field position

4th down conversions

	ĺ		Drive	e Started			Drive En	ded	Consi	umed
Team	Qtr	Spot	Time	Obt	ained	Spot	Time	How lost	PI - Yds	TOP
LSU	1st	LSU16	14:58	Kio	ckoff	LSU25	13:24	Punt	3 - 9	01:34
LSU		LSU40	11:56	Do	owns	TAM00	07:52	*TOUCHDOWN	9 - 60	04:04
LSU	2nd	LSU25	13:43	Kid	ckoff	LSU19	12:22	Punt	36	01:21
LSU		LSU35	08:17	Kid	ckoff	TAM00	05:04	*TOUCHDOWN	7 - 65	03:13
LSU		LSU25	00:14	Kid	ckoff	LSU24	00:00	End of half	11	00:14
LSU	3rd	LSU27	11:00	Kid	ckoff	TAM00	07:51	*TOUCHDOWN	8 - 73	03:09
LSU		LSU20	01:16	FieldGo	alMissed	LSU19	14:43	Punt	31	01:33
LSU	4th	LSU39	12:51	Intere	ception	TAM00	11:52	*TOUCHDOWN	3 - 61	00:59
LSU		LSU47	09:44	Р	unt	TAM00	08:25	*TOUCHDOWN	4 - 53	01:19
LSU		LSU25	07:20	Kid	ckoff	TAM00	04:19	*TOUCHDOWN	7 - 75	03:01
LSU		TAM17	02:48	Do	owns	TAM06	00:00	End of half	4 - 11	02:48
LSU				Q1	Q2	Q3	Q4	H1	H2	Total
Time of p	ossession			05:40	04:48	04:29	08:24	10:28	12:53	23:21
3rd down	conversion	s		2-3	1-2	1-3	1-1	3-5	2-4	5-9
Average f	ield positio	n		LSU28	LSU28	LSU24	LSU49	LSU28	LSU40	LSU35
4th down	conversion	s		0-0	0-0	1-1	0-0	0-0	1-1	1-1





			Drive	Started		Drive I	Ended	Consu	med
Team	Qtr	Spot	Time	Obtained	Spot	Time	How lost	PI - Yds	TOP
LSU	1st	LSU16	14:58	Kickoff	LSU25	13:24	Punt	3 - 9	01:34
TAM		LSU48	13:24	Punt	LSU40	11:56	Downs	4 - 8	01:28
LSU		LSU40	11:56	Downs	TAM00	07:52	*TOUCHDOWN	9 - 60	04:04
TAM		TAM33	07:45	Kickoff	LSU00	13:43	*TOUCHDOWN	17 - 67	09:02
LSU	2nd	LSU25	13:43	Kickoff	LSU19	12:22	Punt	36	01:21
TAM		TAM35	12:22	Punt	LSU30	08:17	*FIELD GOAL	9 - 35	04:05
LSU		LSU35	08:17	Kickoff	TAM00	05:04	*TOUCHDOWN	7 - 65	03:13
TAM		TAM22	04:59	Kickoff	LSU00	00:14	*TOUCHDOWN	13 - 78	04:45
LSU		LSU25	00:14	Kickoff	LSU24	00:00	End of half	11	00:14
TAM	3rd	TAM25	15:00	Kickoff	LSU00	11:04	*TOUCHDOWN	7 - 75	03:56
LSU		LSU27	11:00	Kickoff	TAM00	07:51	*TOUCHDOWN	8 - 73	03:09
TAM		TAM37	07:43	Kickoff	LSU14	01:16	Missed FG	13 - 49	06:27
LSU		LSU20	01:16	FieldGoalMissed	LSU19	14:43	Punt	31	01:33
TAM	4th	TAM31	14:43	Punt	TAM50	12:51	Interception	5 - 19	01:52
LSU		LSU39	12:51	Interception	TAM00	11:52	*TOUCHDOWN	3 - 61	00:59
TAM		TAM18	11:49	Kickoff	TAM11	09:44	Punt	37	02:05
LSU		LSU47	09:44	Punt	TAM00	08:25	*TOUCHDOWN	4 - 53	01:19
TAM		TAM36	08:21	Kickoff	LSU00	07:20	*TOUCHDOWN	3 - 64	01:01
LSU		LSU25	07:20	Kickoff	TAM00	04:19	*TOUCHDOWN	7 - 75	03:01
TAM		TAM10	04:13	Kickoff	TAM17	02:48	Downs	4 - 7	01:25
LSU		TAM17	02:48	Downs	TAM06	00:00	End of half	4 - 11	02:48





1st Quarter

						1st Qu	artei	ſ					
Texa	s A&M w	ins toss and defei	rs; LSU will	l receive;	TAM will defe	end North	end-	zone.					
		#39 B.Zepeda ki	ickoff 48 ya	ards to the	LSU17 muf	fed by #1	6 D.W	Iomack at LSU	17, out of	f bounds at	LSU16.		
LSU	drive sta	rts at 14:58											
1-10	LSU16	No Huddle-Shot	gun #5 J.D	aniels pas	s incomplete	e deep mi	iddle 1	to #11 B.Thoma	as Jr. bro	ken up by	#2 J.Mathews		
2-10	LSU16	No Huddle-Shot	gun #5 J.D	aniels pas	s complete s	short right	t to #8	B6 M.Taylor for	6 yards t	to the LSU	22 (#11 D.Har	mon), out of	
		bounds.	•			0					,	<i>,</i> ,,	
3-4	LSU22	No Huddle-Shot	aun #5 J.D	aniels pas	s complete s	short left t	to #86	6 M.Tavlor for 3	vards to	the LSU2	5 (#1 B.Anders	son).	
4-1		#19 J.Bramblett											
		15 yards from T			,						(, . ,	
					3 0	lays, 9 ya	ards. (01:34					
Теха	s A&M d	rive starts at 13:	:24		υp								
		No Huddle-Shot		Henderso	n pass comp	lete short	t riaht	to #0 A Smith f	for 3 varc	Is to the LS	SU45 (#1 O.Sn	eiahts), out	
1 10	20010	of bounds.	gan #100.				. ngin		ion o yare			olgitto), out	
2-7	I SH45	No Huddle-Shot	nun #16.l	Henderso	n rush middl	e for 2 va	rds a	ain to the LSU4	3 (#4 H F	Perkins .lr ·	#35.S.Jones)		
		No Huddle-Shot									#00 0.00moo/		
		Jr. injured on the		richaersei		i o yuruo	guin						
		(12:04) No Hudo		n #16.I He	enderson na	ss incomr	olete a	short right to #4	2 M Wric	ıht			
76	20040	(12.04) 100 11000	ne energei			lays, 8 ya			12 IVI. VVI 19	,			
I SU	drive sta	rts at 11:56			÷Ρ	layo, o ye	<i></i>	51.20					
		No Huddle-Shot	aun #5.1 D	aniels rus	h right for 7	vards naii	n to th	ne I SI 147 (#26	D Richar	dson: #3 M	Lackson)		
2-3		No Huddle-Shot											
3-3		No Huddle-Shot										derson)	P1
0-0	L0047	out of bounds, 1			s complete a		10 # 1	D. momas of.	ior o yar		0000 (# i b.Ai	iderson),	
1 10	LSU50				e completo d	bort right	t to #9	R M Nahore for	18 varde	to the TAN	122 (#2 Matt	20WC: #11	P2
1-10	L3030	D.Harmon), out				short righ	1 10 #0		to yaius	to the TAP	152 (#2 J.Wali	10005, #11	12
1 10	TAM22	No Huddle-Shot				ar 2 vorde	anin	to the TAMOD ((#01 T V/	5rk +2 M	ookoon)		
2-7		No Huddle-Shot											R3
											or bounds, re	ST DOWN.	പാ
		No Huddle-Shot											
2-G		No Huddle-Shot	gun #3 L.D	liggs rush		yard gair				45 E.000	ber).		
3-G		No Huddle-Shot							CHDOW	N, CIOCK U7	:52.		
	TAIVI03	#34 D.Ramos ki	ck attempt	good (H: ;									
						xas A&M	,						
						lays, 60 y							
-		#31 N.Dibert kicl		ds to the I	AM08 #2 R.	Owens re	eturn	25 yards to the	I AM33 (#33 W.We	eks), out of bo	ounds.	
		rive starts at 07:											
		No Huddle-Shot											
2-7		No Huddle-Shot											-
3-3		No Huddle-Shot								on), 1ST D	OWN.		R1
		No Huddle-Shot											_
2-10	TAM46	(06:12) No Hudo		n #16 J.He	enderson pa	ss comple	ete sh	ort right to #0 A	A.Smith fo	or 14 yards	to the LSU40	(#25	P2
		J.Toviano), 1ST											
	LSU40	No Huddle-Shot											
2-4	LSU34	No Huddle-Shot											
3-4	LSU34	No Huddle-Shot	gun #16 J.	Henderso	n pass comp	lete short	t left t	o #19 J.Johnso	on for 3 ya	ards to the	LSU31 (#1 O.	Speights),	
		out of bounds.											
4-1	LSU31	No Huddle #8 L.									DOWN.		R3
1-10	LSU30	No Huddle-Shot	gun #16 J.	Henderso	n rush middle	e for 3 ya	rds g	ain to the LSU2	27 (#40 W	/.Weeks).			
2-7	LSU27	No Huddle-Shot											
3-12	LSU32	No Huddle-Shot	gun #16 J.	Henderso	n pass comp	lete short	t midc	lle to #0 A.Smitl	h for 13 y	/ards to the	e LSU19 (#6 J.	Allen), 1ST	P4
		DOWN.	-		· ·						· · ·		
1-10	LSU19	No Huddle-Shot	gun #16 J.	Henderso	n sacked for	loss of 5	yards	to the LSU24 ((#2 O.Oa	houfo).			
	LSU24										SU20 (#15 S.R	yan).	
		·	-				5						
			Time		1st Downs			Conversions					
Cum	many	Sooro	Dooo	D		т		and Atd	D.	china	Deceina	Donalti	<u>.</u>

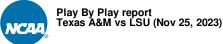
		1 11110		101.0	011110		001170	1010110			
Summary	Score	Poss	R	Р	Х	Т	3rd	4td	Rushing	Passing	Penalties
Texas A&M	0	09:20	2	2	0	4	2-4	1-2	11-18	5-7-0-37	0-0
LSU	7	05:40	1	2	0	3	2-3	0-0	7-39	4-5-0-30	1-15





FIRST QUARTER									ТАМ				LSU	J	
Score									0				7		
FIRST DOWNS									4				3		
RUSHES-YARDS (NE	Т)								11-18				7-39)	
PASSING YDS (NET)									37				30		
Passes Cmp-Att-Int									5-7-0				4-5-0)	
TOTAL OFFENSE PL	AYS-YAR	DS							18-55				12-69	9	
Fumble Returns-Yards									0-0				0-0		
Punt Returns-Yards									0-0				0-0		
Kickoff Returns-Yards									1-25				11		
Interception Returns-Y	ards								0-0				0-0		
Punts (Number-Avg)									0-0.0				1-38.	0	
Fumbles-Lost									0-0				1-0		
Penalties-Yards									0-0				1-15	5	
Possession Time									09:20				05:40	0	
Third-Down Conversior	าร								2 of 4				2 of 3	3	
Fourth-Down Conversion	ons								1 of 2				0 of (0	
Red-Zone Scores-Char	nces								1-1				1-1		
	ТЕ	EXAS	A&M							LS	U				
Rushing		-	Loss	Net	TD	Lg	Avg	Rushing	No.	Gain	Loss	Net	TD	Lg	
Le'Veon Moss	3	10	0	10	0	6	3.3	Jayden Daniels	2	28	0	28	0	21	_
Jaylen Henderson	6	14	10	4	0	6	0.7	Logan Diggs	3	8	0	8	1	6	
Earnest Crownover	1	4	0	4	0	4	4.0	Josh Williams	2	3	0	3	0	3	
Amari Daniels	1	0	0	0	0	0	0.0								
Passing	C-A-I	Y	ds T	D	Long		Sack	Passing	C-A-I	Y	′ds	TD	Long	g	S
Jaylen Henderson	5-7-0	3	37	0	14		1	Jayden Daniels	4-5-0		30	0	18	-	
Receiving	TAR	No.	Yards	YA		ΓD	Long	Receiving	TAR	No.	Yards	5 Y/	AC	TD	L
Ainias Smith	5	4	34	1	7	0	14	Mason Taylor	2	2	9	4	4	0	_
Jake Johnson	TDOWNS 4 3 IES-YARDS (NET) 11-18 7.39 so Cmp-Att-Int 5.70 4.50 L OFFENSE PLAYS-YARDS 12.85 12.96 Returns-Yards 0-0 0.00 Returns-Yards 0-0 0.00 Returns-Yards 0-0 12.86 UNMERAWS 0.00 0.00 0.00 0.00 Returns-Yards 0-0 1.38.0 0.00 <td>0</td> <td></td>		0												
Max Wright	1	0	0	C)	0	0	Brian Thomas Jr.	2	1	3	()	0	
Punting	No.	Yds	Avg	Lor	ng	In20	ТВ	Punting	No.	Yds	Avg	Loi	ng	In20	
			-		-			Jay Bramblett	1	38	38.0	38	3	0	
Punt Returns	No.		Yards	-	TD	L	.ong	Punt Returns	No.		Yards		TD	L	_or
Kick Returns	No.		Yards	-	TD	L	.ong	Kick Returns	No.		Yards		TD	L	_or
Rueben Owens	1		25		0		25	Da'Shawn Womack	1		-1		0		0
Tackles	UA-A	۱	Total	5	Sacks		TFL	Tackles	UA-	Α	Total		Sacks		٦
Bryce Anderson	3-1		4		0.0		0.0	Harold Perkins Jr.	3-1		4		0.0		
Deuce Harmon	2-1		3		0.0		0.0	Omar Speights	2-2		4		0.0		
McKinnley Jackson			2								2				
Taurean York															
								•							





2nd Quarter

		2nd Quarter	
3-11	LSU20	No Huddle-Shotgun #16 J.Henderson pass complete short middle to #35 D.Bailey for 16 yards to the LSU04 (#25	P5
1-G	I SU04	J.Toviano; #14 A.Sam), 1ST DOWN. No Huddle-Shotgun #35 D.Bailey rush left for 2 yards gain to the LSU02 (#14 A.Sam).	
2-G	LSU02	No Huddle #8 L.Moss rush left for 2 yards gain to the LSU00 TOUCHDOWN, clock 13:43.	
	LSU03	#47 R.Bond kick attempt good (H: #95 N.Constantinou, LS: #48 J.Graham).	
		Texas A&M 7, LSU 7. 17 plays, 67 yards, 09:02	
		#39 B.Zepeda kickoff 65 yards to the LSU00, Touchback.	
		irts at 13:43 No Lluddla Chateura #07, LWilliama such middle fas 1 yerd sain to the LCLICC (#01, T.Varky #10, F.Disso)	
		No Huddle-Shotgun #27 J.Williams rush middle for 1 yard gain to the LSU26 (#21 T.York; #10 F.Diggs). No Huddle-Shotgun #5 J.Daniels pass incomplete short left to #8 M.Nabers.	
3-9	LSU26	No Huddle-Shotgun #5 J.Daniels sacked for loss of 7 yards to the LSU19 (#2 J.Mathews, #45 E.Cooper).	
4-16	LSU19	#19 J.Bramblett punt 46 yards to the TAM35 fair catch by #0 A.Smith at TAM35.	
Геха	s A&M d	rive starts at 12:22	
1-10	TAM35	No Huddle-Shotgun #16 J.Henderson pass incomplete deep left to #0 A.Smith.	
		No Huddle-Shotgun #2 R.Owens rush left for 12 yards gain to the TAM47 (#14 A.Sam), 1ST DOWN.	R6
		No Huddle-Shotgun #2 R.Owens rush left for 2 yards gain to the TAM49 (#94 P.Shand). No Huddle-Shotgun #2 R.Owens rush right for 5 yards gain to the LSU46 (#4 H.Perkins Jr.).	
		No Huddle-Shotgun #16 J.Henderson pass complete short right to #7 M.Muhammad III for 10 yards to the LSU36 (#8	P7
		M.Burns), out of bounds, 1ST DOWN.	
	LSU36 LSU39	No Huddle-Shotgun #2 R.Owens rush left for 3 yards loss to the LSU39 (#13 B.Swinson). No Huddle-Shotgun #16 J.Henderson pass complete short left to #3 N.Thomas for 8 yards to the LSU31 (#26 A.Stamps;	
1-15	L3039	#30 G.Penn III).	
	LSU31	No Huddle-Shotgun #2 R.Owens rush middle for 1 yard gain to the LSU30 (#35 S.Jones).	
4-4	LSU30	#47 R.Bond field goal attempt from 48 yards GOOD (H: #95 N.Constantinou, LS: #48 J.Graham), clock 08:17.	1
		Texas A&M 10, LSU 7. 9 plays, 35 yards, 04:05	
		#39 B.Zepeda kickoff 61 yards to the LSU04, out of bounds at LSU04.	
		Ints at 08:17 No Huddle-Shotgun #5 J.Daniels pass incomplete short middle to #2 K.Lacy broken up by #11 D.Harmon.	
		No Huddle-Shotgun #5 J.Daniels pass incomplete shot middle to #2 K.Lacy bloken up by #11 D.Hamon. No Huddle-Shotgun #5 J.Daniels rush middle for 13 yards gain to the LSU48 (#26 D.Richardson), out of bounds, 1ST	RX5
		DOWN, PENALTY TAM Personal Foul (#26 D.Richardson) 15 yards from LSU48 to TAM37, 1ST DOWN.	-
1-10	TAM37	No Huddle-Shotgun #5 J.Daniels pass incomplete deep middle to #8 M.Nabers PENALTY LSU Holding (#70 M.Frazier) 10	
#8 M.	Nabers	yards from TAM37 to TAM47. NO PLAY. injured on the play.	
1-20	TAM47	(07:40) No Huddle-Shotgun #5 J.Daniels rush left for 23 yards gain to the TAM24 (#2 J.Mathews), 1ST DOWN.	R6
1-10	TAM24	No Huddle-Shotgun #5 J.Daniels pass complete short right to #8 M.Nabers for 11 yards to the TAM13 (#92 M.Sylla), 1ST	P7
1-10	TAM13	DOWN. No Huddle-Shotgun #5 J.Daniels pass complete short left to #11 B.Thomas Jr. for 5 yards to the TAM08 (#45 E.Cooper),	
		out of bounds.	
2-5	TAM08	No Huddle-Shotgun #5 J.Daniels rush middle for 2 yards gain to the TAM06 (#21 T.York). (05:08) Timeout by LSU.	
3-3	TAM06	(05:08) No Huddle-Shotgun #5 J.Daniels pass complete short right to #8 M.Nabers for 6 yards to the TAM00	P8
		TOUCHDOWN, clock 05:04, 1ST DOWN.	
	TAM03	#34 D.Ramos kick attempt good (H: #19 J.Bramblett, LS: #44 S.Roy). Texas A&M 10, LSU 14.	<u> </u>
		7 plays, 65 yards, 03:13	
_		#31 N.Dibert kickoff 61 yards to the TAM04 #2 R.Owens return 18 yards to the TAM22 (#83 J.McGohan; #21 R.Yaites).	
		rive starts at 04:59 No Huddle-Shotgun #16 J.Henderson pass complete short right to #0 A.Smith for 1 yard to the TAM23 (#14 A.Sam; #35	
1-10	TANZZ	S.Jones).	
2-9		No Huddle-Shotgun #16 J.Henderson rush left for 0 yards to the TAM23 (#14 A.Sam), out of bounds.	_
3-9	TAM23	No Huddle-Shotgun #16 J.Henderson pass complete short right to #3 N.Thomas for 10 yards to the TAM33, End Of Play,	P8
1-10	ТАМЗЗ	1ST DOWN. No Huddle-Shotgun #16 J.Henderson sacked for loss of 6 yards to the TAM27 (#2 O.Oghoufo).	
		No Huddle-Shotgun #16 J.Henderson pass complete short right to #8 L.Moss for 9 yards to the TAM36 (#1 O.Speights; #8	
o 7	TAN400	M.Burns), out of bounds.	DO
3-7	TAM36	No Huddle-Shotgun #16 J.Henderson pass complete short right to #9 J.Walker for 32 yards to the LSU32 (#14 A.Sam), out of bounds, 1ST DOWN.	P9
#14 A	A.Sam inj	ured on the play.	
		(01:57) No Huddle-Shotgun #16 J.Henderson pass incomplete short right to #9 J.Walker.	
2-10	LS032	No Huddle-Shotgun #16 J.Henderson pass complete short left to #3 N.Thomas for 2 yards to the LSU30 (#15 S.Ryan). The previous play is under review. The ruling on the field has been overturned. Targeting was not confirmed (OVERTURNED	
		PLAY: (01:53) No Huddle-Shotgun #16 J.Henderson pass complete short left to #3 N.Thomas for 2 yards to the LSU30	
		(#15 S.Ryan) PENALTY LSU Targeting (#15 S.Ryan) 15 yards from LSU30 to LSU15, 1ST DOWN).	
3-8	LSU30	No Huddle-Shotgun #16 J.Henderson pass complete short left to #8 L.Moss for 7 yards to the LSU23 (#25 J.Toviano), out of bounds.	
4-1	LSU23	No Huddle #8 L.Moss rush left for 2 yards gain to the LSU21 (#30 G.Penn III; #40 W.Weeks), 1ST DOWN.	R10
1-10	LSU21	No Huddle-Shotgun #16 J.Henderson pass complete short left to #0 A.Smith for 6 yards to the LSU15, End Of Play.	-
2-4 3-3	LSU15 LSU14	No Huddle-Shotgun #4 A.Daniels rush middle for 1 yard gain to the LSU14 (#0 M.Smith; #30 G.Penn III). No Huddle-Shotgun #16 J.Henderson pass complete short middle to #19 J.Johnson for 14 yards to the LSU00	P11
5-0	13014	TOUCHDOWN, clock 00:14, 1ST DOWN.	ГП
		· · · · · · · · · · · · · · · · · · ·	

POWERED BY **Senius sports**



LSU03 #47 R.Bond kick attempt good (H: #95 N.Constantinou, LS: #48 J.Graham).

Texas A&M 17, LSU 14.

13 plays, 78 yards, 04:45 PENALTY LSU Personal Foul (#13 B.Swinson) 15 yards from TAM35 to TAM50. NO PLAY. #39 B.Zepeda kickoff 50 yards to the LSU00, Touchback.

LSU drive starts at 00:14

1-10 LSU25 Kneel down by LSU at LSU24 for loss of 1 yard. 1 plays, -1 yards, 00:14

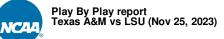
		Time		1st D	owns		Conve	rsions			
Summary	Score	Poss	R	Р	Х	Т	3rd	4td	Rushing	Passing	Penalties
Texas A&M	17	10:12	2	5	0	7	5-7	1-1	11-18	11-13-0-115	1-15
LSU	7	04:48	2	2	1	5	1-2	0-0	6-31	3-5-0-22	2-25





SECOND QUARTER									ТАМ				LSU		
Score									17				7		
FIRST DOWNS									7				5		
RUSHES-YARDS (NET	-)								11-18				6-31		
PASSING YDS (NET)									115				22		
Passes Cmp-Att-Int									11-13-0				3-5-0		
TOTAL OFFENSE PLA	AYS-YA	RDS							24-133				11-53	;	
Fumble Returns-Yards									0-0				0-0		
Punt Returns-Yards									0-0				0-0		
Kickoff Returns-Yards									1-18				0-0		
Interception Returns-Ya	ards								0-0				0-0		
Punts (Number-Avg)									0-0.0				1-46.0)	
Fumbles-Lost									0-0				0-0		
Penalties-Yards									1-15				2-25		
Possession Time									10:12				04:48	;	
Third-Down Conversion	S								5 of 7				1 of 2	2	
Fourth-Down Conversio	ns								1 of 1				0 of ()	
Red-Zone Scores-Chan	ces								1-1				1-1		
	т	EXAS	A&M							LS	U				
Rushing	No.	Gain	Loss	Net	TD	Lg	Avg	Rushing	No.	Gain	Loss	Net	TD	Lg	Av
Rueben Owens	5	20	3	17	0	12	3.4	Jayden Daniels	4	38	7	31	0	23	7.8
_e'Veon Moss	2	4	0	4	1	2	2.0	Josh Williams	1	1	0	1	0	1	1.(
David Bailey	1	2	0	2	0	2	2.0	TEAM	1	0	1	-1	0	0	-1.
Amari Daniels	1	1	0	1	0	1	1.0								
Passing	C-A	- I	Yds	TD	Long	3	Sack	Passing	C-A-	I Y	′ds T	D	Long	I	Sack
Jaylen Henderson	11-1:	3-0	115	1	32		1	Jayden Daniels	3-5-0) 2	22	1	11		1
Receiving	TAR	No.	Yards	YA	с т	D	Long	Receiving	TAR	No.	Yards	YA	NC 1	TD	Long
Noah Thomas	3	3	20	3	(0	10	Malik Nabers	3	2	17	ę)	1	11
Le'Veon Moss	2	2	16	16	; (0	9	Brian Thomas Jr.	1	1	5	ę)	0	5
Ainias Smith	3	2	7	5	(0	6	Kyren Lacy	1	0	0	()	0	0
Jahdae Walker	2	1	32	13	; (0	32								
Punting	No.	Yds	Avg	Lon	g l	n20	тв	Punting	No.	Yds	Avg	Lor	ng	In20	TE
								Jay Bramblett	1	46	46.0	46	6	0	0
Punt Returns	No.		Yards	Т	D	L	ong	Punt Returns	No.		Yards		TD	Le	ong
Kick Returns	No.		Yards	т	D	L	ong	Kick Returns	No.		Yards		TD	L	ong
Rueben Owens	1		18		0		18								
Tackles	UA-	Α	Total	S	acks		TFL	Tackles	UA-	A	Total	;	Sacks		TFL
Edgerrin Cooper	1-1		2		0.5		0.5	Andre Sam	4-2	2	6		0.0		0.0
Jacoby Mathews	1-1		2		0.5		0.5	Greg Penn III	0-3		3		0.0		0.0
Taurean York	1-1		2		0.0		0.0	Javien Toviano	1-1		2		0.0		0.0
	1-0		1		0.0		0.0	Major Burns	1-1		2		0.0		0.0
Demani Richardson											-				V-H
	lav														
Qtr Time Scoring P	-	Vd ru	sh (#47 P	Rond ki	ck) 17	7-67	09.02								/_!
Demani Richardson Qtr Time Scoring P 2nd 13:43 TAM - #8 L 2nd 08:17 TAM - #47	Moss 2				ick), 17	7-67,	09:02								7-0 10-0
Qtr Time Scoring P	Moss 2 R.Bond	48 yd	FG, 9-35,	04:05				ick) 7-65 02:12							7-0 10-0 10-1





3rd Quarter

			Srd Quarter	
			#31 N.Dibert kickoff 65 yards to the TAM00, Touchback.	
			Irive starts at 15:00	
	1-10	TAM25	No Huddle-Shotgun #16 J.Henderson pass complete short left to #9 J.Walker for 10 yards to the TAM35 (#14 A.Sam; #0 M.Smith), 1ST DOWN.	P12
	1-10	TAM35	No Huddle-Shotgun #16 J.Henderson pass complete short right to #3 N.Thomas for 12 yards to the TAM47 (#26 A.Stamps; #4 H.Perkins Jr.), 1ST DOWN.	P13
	1-10	TAM47	PENALTY LSU Óffside (#0 M.Smith) 5 yards from TAM47 to LSU48. NO PLAY.	
			No Huddle-Shotgun #16 J.Henderson rush right for 5 yards gain to the LSU43 (#30 G.Penn III), 1ST DOWN.	R14
	1-10	LSU43	1ST DOWN.	P15
	1-G	LSU10	No Huddle-Shotgun #8 L.Moss rush middle for 5 yards gain to the LSU05 (#14 A.Sam; #1 O.Speights).	
1	2-G	LSU05	No Huddle-Shotgun #8 L.Moss rush left for 4 yards gain to the LSU01 (#30 G.Penn III; #35 S.Jones).	
;	3-G	LSU01	#54 M.Nabou Jr. rush middle for 1 yard gain to the LSU00 TOUCHDOWN, clock 11:04, 1ST DOWN.	R16
_		LSU03	#47 R.Bond kick attempt good (H: #95 N.Constantinou, LS: #48 J.Graham).	
			Texas A&M 24, LSU 14.	
			7 plays, 75 yards, 03:56	
			#39 B.Zepeda kickoff 65 yards to the LSU00 #19 J.Nicholas return 27 yards to the LSU27 (#24 C.Russell Jr.).	
			irts at 11:00	
	1-10	LSU27	No Huddle-Shotgun #5 J.Daniels pass complete short left to #11 B.Thomas Jr. for 14 yards to the LSU41 (#45 E.Cooper), 1ST DOWN.	P9
	1-10	LSU41	No Huddle-Shotgun #5 J.Daniels pass incomplete short right to #11 B.Thomas Jr	
2	2-10	LSU41	No Huddle-Shotgun #5 J.Daniels pass complete short right to #27 J.Williams for 6 yards to the LSU47 (#1 B.Anderson; #45 E.Cooper).	
	3-4	I SI 147	No Huddle-Shotgun #5 J.Daniels pass incomplete short left to #8 M.Nabers.	
	4-4	LSU47	No Huddle-Shotgun #5 J.Daniels rush left for 49 yards gain to the TAM04 (#26 D.Richardson), 1ST DOWN.	R10
			No Huddle-Shotgun #5 J.Daniels rush middle for 0 yards to the TAM04 (#17 A.Regis).	
			No Huddle-Shotgun #5 J.Daniels rush middle for 3 yards gain to the TAM01 (#21 T.York; #26 D.Richardson).	
			No Huddle-Shotgun #27 J.Williams rush middle for 1 yard gain to the TAM00 TOUCHDOWN, clock 07:51 PENALTY TAM	
			Offside declined.	
		TAM03	#34 D.Ramos kick attempt good (H: #19 J.Bramblett, LS: #44 S.Roy).	
Γ			Texas A&M 24, LSU 21.	
			8 plays, 73 yards, 03:09	
			#31 N.Dibert kickoff 63 yards to the TAM02 #2 R.Owens return 35 yards to the TAM37 (#21 R.Yaites).	
,	#31 N	N.Dibert i	njured on the play.	
			rive starts at 07:43	
	1-10	TAM37	No Huddle-Shotgun #4 A.Daniels rush left for 3 yards gain to the TAM40 (#90 J.Guillory).	
			No Huddle-Shotgun #24 E.Crownover rush middle for 4 yards gain to the TAM44 (#90 J.Guillory).	
	<u> </u>	T A A A A A	No lively of the March 11 and the second state of the LOUIS (M. D. 1997) ACT DOWN	

I CAAS AQIVI (
1-10 TAM37	No Huddle-Shotgun #4 A.Daniels rush left for 3 yards gain to the TAM40 (#90 J.Guillory).	
2-7 TAM40	No Huddle-Shotgun #24 E.Crownover rush middle for 4 yards gain to the TAM44 (#90 J.Guillory).	
3-3 TAM44	No Huddle-Shotgun #16 J.Henderson rush right for 7 yards gain to the LSU49 (#8 M.Burns; #15 S.Ryan), 1ST DOWN.	R17
	No Huddle-Shotgun #16 J.Henderson rush left for 6 yards gain to the LSU43 (#94 P.Shand).	
2-4 LSU43	No Huddle-Shotgun #8 L.Moss rush left for 11 yards gain to the LSU32 (#8 M.Burns; #1 O.Speights), 1ST DOWN.	R18
1-10 LSU32	No Huddle-Shotgun #16 J.Henderson pass incomplete short left to #9 J.Walker.	
2-10 LSU32	No Huddle-Shotgun #2 R.Owens rush right for 4 yards gain to the LSU28 (#40 W.Weeks).	
3-6 LSU28	No Huddle-Shotgun #16 J.Henderson pass complete short left to #9 J.Walker for 5 yards to the LSU23 (#25 J.Toviano).	
4-1 LSU23	No Huddle #8 L.Moss rush left for 11 yards gain to the LSU12 (#8 M.Burns), 1ST DOWN.	R19
1-10 LSU12	No Huddle #35 D.Bailey rush left for 0 yards to the LSU12 (#35 S.Jones; #99 J.Jefferson).	
2-10 LSU12	No Huddle-Shotgun #16 J.Henderson pass incomplete short left to #0 A.Smith QB hurried by #4 H.Perkins Jr	
	No Huddle-Shotgun #16 J.Henderson rush middle for 2 yards loss to the LSU14 (#4 H.Perkins Jr.).	
4-12 LSU14	#47 R.Bond field goal attempt from 31 yards NO GOOD (H: #95 N.Constantinou, LS: #48 J.Graham), clock 01:16.	
	13 plays, 49 yards, 06:27	
LSU drive sta	irts at 01:16	
1 10 1 0100	No Huddlo Shataun #27 I Williama ruch middlo for 0 yarda to tha I SU20 (#45 E Cooper)	

1-10 LSU20 No Huddle-Shotgun #27 J.Williams rush middle for 0 yards to the LSU20 (#45 E.Cooper).
2-10 LSU20 No Huddle-Shotgun #5 J.Daniels sacked for loss of 1 yard to the LSU19 (#45 E.Cooper, #1 B.Anderson).

		Time		1st D	owns		Conve	ersions			
Summary	Score	Poss	R	Р	Х	т	3rd	4td	Rushing	Passing	Penalties
Texas A&M	7	10:31	5	3	0	8	2-4	1-1	13-59	4-6-0-60	0-0
LSU	7	04:29	1	1	0	2	1-2	1-1	6-52	2-4-0-20	1-5





7-0

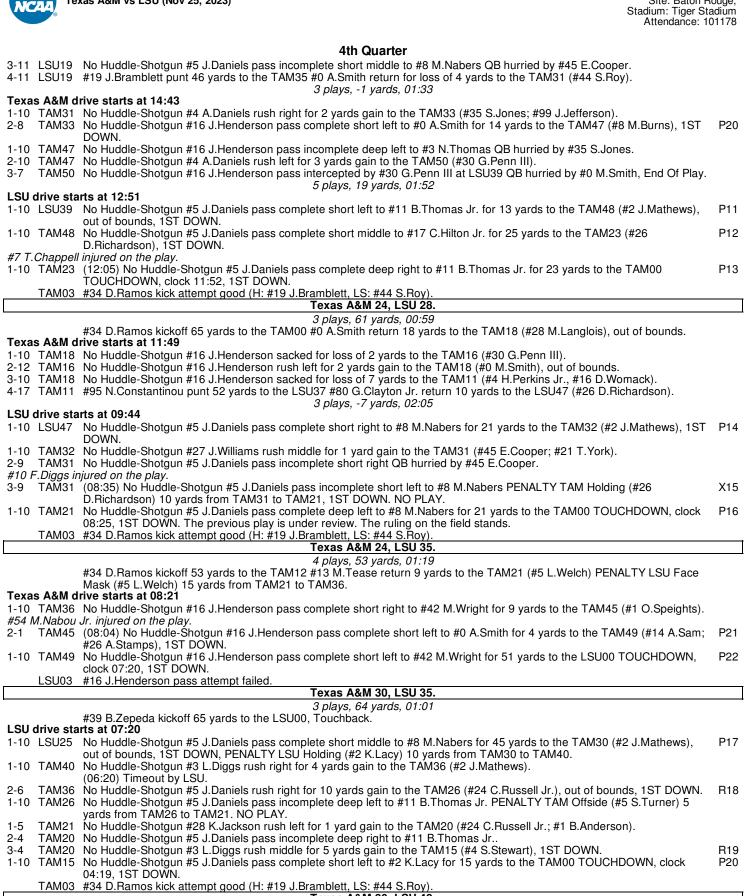
7-7

THIRD QUARTER									ТАМ				LSI	J	
Score									7				7		
FIRST DOWNS									8				2		
RUSHES-YARDS (NET)								13-59				6-52	2	
PASSING YDS (NET)									60				20		
Passes Cmp-Att-Int									4-6-0				2-4-	0	
TOTAL OFFENSE PLA	AYS-YAF	rds							19-119				10-7	2	
Fumble Returns-Yards									0-0				0-0		
Punt Returns-Yards									0-0				0-0		
Kickoff Returns-Yards									1-35				1-27	7	
Interception Returns-Ya	ards								0-0				0-0		
Punts (Number-Avg)									0-0.0				0-0.	0	
Fumbles-Lost									0-0				0-0		
Penalties-Yards									0-0				1-5		
Possession Time									10:31				04:2	9	
Third-Down Conversion	s								2 of 4				1 of	2	
Fourth-Down Conversio	ns								1 of 1				1 of	1	
Red-Zone Scores-Chan	ces								1-2				1-1		
	Т	EXAS	A&M							LS	U				
Rushing	No.	Gain	Loss	Net	TD	Lg	Avg	Rushing	No.	Gain	Loss	Net	TD	Lg	Avg
Le'Veon Moss	4	31	0	31	0	11	7.8	Jayden Daniels	4	52	1	51	0	49	12.8
Jaylen Henderson	4	18	2	16	0	7	4.0	Josh Williams	2	1	0	1	1	1	0.5
Earnest Crownover	1	4	0	4	0	4	4.0								
Rueben Owens	1	4	0	4	0	4	4.0								
Passing	C-A-I	Y	ds T	TD	Long	ng Sack		Passing	-		′ds 1	D	Long		Sack
Jaylen Henderson	4-6-0	6	60	0	33		0	Jayden Daniels	2-4-0	:	20	0	14		1
Receiving	TAR	No.	Yards	s YA	NC '	TD	Long	Receiving	TAR	No.	Yards	Y	AC	TD	Long
Jahdae Walker	4	3	48	1:	3	0	33	Brian Thomas Jr.	2	1	14	1	1	0	14
Noah Thomas	1	1	12	7	,	0	12	Josh Williams	1	1	6	1	В	0	6
Ainias Smith	1	0	0	C)	0	0	Malik Nabers	1	0	0	(0	0	0
Punting	No.	Yds	Avg	Lor	ng	In20	ТВ	Punting	No.	Yds	Avg	Lo	ng	In20	ТВ
Punt Returns	No.		Yards	-	TD	L	ong	Punt Returns	No.		Yards		TD	I	ong
Kick Returns	No.		Yards	-	TD	L	ong	Kick Returns	No.		Yards		TD	I	ong
Rueben Owens	1		35		0		35	Javen Nicholas	1		27		0		27
Tackles	UA-A Total		5	Sacks TFL		TFL	Tackles	UA-A	Total		Sacks		s TFL		
Edgerrin Cooper	2-2		4		0.5		0.5	Major Burns	1-2		3 0.0		0.0	0 0.0	
Bryce Anderson	0-2		2		0.5		0.5	Andre Sam	0-2		2		0.0		0.0
Demani Richardson	1-1		2		0.0		0.0	Ashton Stamps	1-1		2	0.0		0.0	
Albert Regis	1-0		1		0.0		0.0	Greg Penn III	enn III 1-1		2	2 0.0			0.0
Qtr Time Scoring P	lay														V-H

3rd 11:04 TAM - #54 M.Nabou Jr. 1 yd rush (#47 R.Bond kick), 7-75, 03:56

3rd 07:51 LSU - #27 J.Williams 1 yd rush (#34 D.Ramos kick), 8-73, 03:09





Date: Nov 25, 2023

Site: Baton Rouge,

Play By Play report

Texas A&M vs LSU (Nov 25, 2023)

Texas A&M 30, LSU 42. 7 plays, 75 yards, 03:01

#34 D.Ramos kickoff 64 yards to the TAM01 #0 A.Smith return 31 yards to the TAM32 (#21 R.Yaites) PENALTY TAM Illegal Block in Back (#43 A.Zettler) 10 yards from TAM20 to TAM10.

POWERED BY genius sports



R21

Texas A&M drive starts at 04:13

1-10 TAM10 No Huddle-Shotgun #16 J.Henderson pass complete short right to #7 M.Muhammad III for 4 yards to the TAM14 (#25 J.Toviano).

- 2-6 TAM14 No Huddle-Shotgun #16 J.Henderson pass incomplete short middle to #42 M.Wright.
- 3-6 TAM14 No Huddle-Shotgun #16 J.Henderson rush left for 3 yards gain to the TAM17 (#4 H.Perkins Jr.).
- 4-3 TAM17 No Huddle-Shotgun #16 J.Henderson pass incomplete short left to #3 N.Thomas.
 - 4 plays, 7 yards, 01:25

LSU drive starts at 02:48

- 1-10 TAM17 No Huddle-Shotgun #21 N.Cain rush left for 5 yards gain to the TAM12 (#2 J.Mathews).
- 2-5 TAM12 No Huddle-Shotgun #21 N.Cain rush left for 5 yards gain to the TAM07 (#5 S.Turner), 1ST DOWN.
- 1-G TAM07 No Huddle-Shotgun #21 N.Cain rush middle for 2 yards gain to the TAM05 (#3 M.Jackson).

2-G TAM05 Kneel down by LSU at TAM06 for loss of 1 yard.

4 plays, 11 yards, 02:48

		Time		1st Downs			Conve	ersions			
Summary	Score	Poss	R	Ρ	Х	т	3rd	4td	Rushing	Passing	Penalties
Texas A&M	6	06:36	0	3	0	3	0-3	0-1	6-1	5-9-1-82	3-25
LSU	21	08:24	3	7	1	11	1-2	0-0	9-32	7-10-0-163	2-25





6-21

FOURTH QUARTER								ТАМ				LSU		
Score								6				21		
FIRST DOWNS								3				11		
RUSHES-YARDS (NET)							6-1				9-32		
PASSING YDS (NET)								82				163		
Passes Cmp-Att-Int								5-9-1				7-10-0	0	
TOTAL OFFENSE PLA	AYS-YA	RDS						15-83				19-19	5	
Fumble Returns-Yards								0-0				0-0		
Punt Returns-Yards								14				1-10		
Kickoff Returns-Yards								3-46				0-0		
Interception Returns-Ya	ards							0-0				1-0		
Punts (Number-Avg)							1	-52.0				1-46.0	C	
Fumbles-Lost								0-0				0-0		
Penalties-Yards								3-25				2-25		
Possession Time							(06:36				08:24	ł	
Third-Down Conversion	S						() of 3				1 of 2		
Fourth-Down Conversio	ns						() of 1				0 of ()	
Red-Zone Scores-Chan	ces							0-0				1-2		
	Т	EXAS	A&M						LS	U				
Rushing	No.	Gain	Loss	Net	TD Lç	ı Avg	Rushing	No.	Gain	Loss	Net	TD	Lg	Avg
Amari Daniels	2	5	0	5	0 3	2.5	Noah Cain	3	12	0	12	0	5	4.0
Jaylen Henderson	4	5	9	-4	0 3	-1.0	Jayden Daniels	1	10	0	10	0	10	10.0
							Logan Diggs	2	9	0	9	0	5	4.5
							Josh Williams	1	1	0	1	0	1	1.0
Passing	C-A-	<u> </u>	/ds T	D I	Long	Sack	Passing	C-A	-1	Yds	TD	Long	g	Sack
Jaylen Henderson	5-9-1 82 1		1	51	2	Jayden Daniels	7-10-0 163		163	3 45		5 0		
Receiving	TAR	No.	Yards	YAC	; TD	Long	Receiving	TAR	No.	Yards	YA	NC 1	TD	Long
Max Wright	3	2	60	60	1	51	Malik Nabers	4	3	87	4	2	1	45
Ainias Smith	3	2	18	14	0	14	Brian Thomas Jr.	3	2	36	7	7	1	23
Moose Muhammad III	1	1	4	4	0	4	Chris Hilton Jr.	1	1	25	1	0	0	25
Noah Thomas	2	0	0	0	0	0	Kyren Lacy	1	1	15	C)	1	15
Punting	No.	Yds	Avg	Long	In20	TB	Punting	No.	Yds	Avg	Lor	ng	In20	ТВ
Nik Constantinou	1	52	52.0	52	0	0	Jay Bramblett	1	46	46.0	46	6	0	0
Punt Returns	No.		Yards	TI)	Long	Punt Returns	No.		Yards	•	TD	L	ong
Ainias Smith	1		-4	0		0	Gregory Clayton Jr.	1		10		0		10
Kick Returns	No.		Yards	т)	Long	Kick Returns	No.		Yards	•	TD	L	ong
Ainias Smith	2		37	0		19								
Micah Tease	1		9	0		9								
	UA-	A	Total		acks	TFL	Tackles	UA-	A	Total	;	Sacks		TFL
Tackles					0.0	0.0	Greg Penn III	2-0		2		1.0		1.0
	5-0)	5				•							0.5
			5 2		0.0	0.0	Harold Perkins Jr.	1-1	1	2		0.5		0.0
Jacoby Mathews	5-0	l		(0.0 0.0	Harold Perkins Jr. Andre Sam	0-1		2		0.5 0.0		0.0
Jacoby Mathews Chris Russell Jr.	5-0 1-1)	2	(0.0		Andre Sam		1					
Jacoby Mathews Chris Russell Jr. Demani Richardson Bryce Anderson	5-0 1-1 2-0 0-1)	2 2	().0).0	0.0		0-1	1	1		0.0		0.0 0.0
Jacoby Mathews Chris Russell Jr. Demani Richardson Bryce Anderson Qtr Time Scoring P	5-0 1-1 2-0 0-1 lay) 	2 2 1	().0).0).0	0.0 0.0	Andre Sam Ashton Stamps	0-1	1	1		0.0		0.0 0.0 V-H
Jacoby Mathews Chris Russell Jr. Demani Richardson Bryce Anderson Qtr Time Scoring P	5-(1-1 2-(0-1 lay B.Thom	I I as Jr. 2	2 2 1 23 yd pass	(((s from #).0).0).0 5 J.Daniel	0.0 0.0 s (#34 D.Ra	Andre Sam Ashton Stamps amos kick), 3-61, 00:59	0-1	1	1		0.0		0.0 0.0

4th 04:19 LSU - #2 K.Lacy 15 yd pass from #5 J.Daniels (#34 D.Ramos kick), 7-75, 03:01

